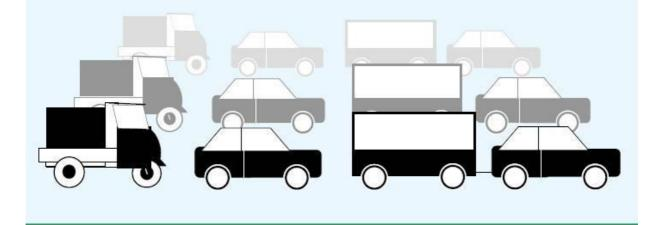


Categories: B1, B, BE, B-Automatic



2562	Before making a U - turn in the		Select a higher gear than normal
CARS1.2	road you should always:		Signal so that other drivers can slow down
ALERTNESS		•	Look over your shoulder for final confirmation Give another signal as well as using your indicators
			Give another signal as well as using your mulcators
MARK 1 ANSWER			
4212	As a driver what do you understand		An area covered by your left hand mirror
CARS1.3	by the term 'Blind Spot'?		An area not covered by your headlights
	, ,		An area covered by your right hand mirror
ALERTNESS		\checkmark	An area not covered by your mirrors
MARK 1 ANSWER			
4213	What does the abbreviation MSM	✓	Mirror signal manoeuvre
CARS1.7	mean?		Manoeuvre speed mirror
ALERTNESS			Mirror speed manoeuvre
			Manoeuvre signal mirror
MARK 1 ANSWER			
4214	When following a large vehicle you		It helps you to keep out of the wind
CARS1.9	should stay well back because		It helps the large vehicle to stop more easily
	,	\checkmark	It allows the driver to see you in the mirror
ALERTNESS			It allows you to corner more quickly
MARK 1 ANSWER			
4215	In which of these following		On a 50 kph road
CARS1.10	situations should you avoid		In a one-way street
	overtaking?		Just after a bend
ALERTNESS		✓	Approaching a dip in the road
MARK 1 ANSWER			
4216	You should not use a mobile phone		Because reception is poor when the engine is running
CARS1.12	whilst driving		Unless you are able to drive one handed
ALERTNESS		•	Because it might distract your attention from the road ahead Until you are satisfied that no other traffic is near
MARK 1 ANSWER			
4217	Your vehicle is fitted with a hands-		Could be very good for road safety
CARS1.13	free phone system. Using this	\checkmark	Could distract your attention from the road
	equipment whilst driving		Is recommended by The Highway Code
ALERTNESS			Is quite safe as long as you slow down
MARK 1 ANSWER			
4218	Using a hands-free phone is likely		Reduce your view
CARS1.14	to		Increase your concentration
ALERTNESS			Improve your safety
		✓	Divert your attention
MARK 1 ANSWER			

4219	Using a mobile phone while you	Will affect your vehicle
CARS1.15	are driving	Will reduce your field of vision
ALERTNESS		✓ Could distract your attention from the road
MARK 1 ANSWER		Is acceptable in a vehicle with power steering
4220	You are driving along a narrow	Quickly sounding the horn as you pass
CARS1.18	country road. When passing a	Quickly leaving plenty of room
ALERTNESS	cyclist you should drive	✓ Slowly leaving plenty of room
MARK 1 ANSWER		Slowly sounding the horn as you pass
4221	To answer your mobile phone	Slow down and allow others to overtake
CARS1.19	when driving you should:	✓ Stop in a proper and convenient place
		Keep the call time to a minimum
ALERTNESS		Reduce your speed wherever you are
MARK 1 ANSWER		
4222	Why should you be parked before	Because the car electrics will be affected
CARS1.23	using a mobile phone?	✓ So that the control of your vehicle is not affected
		So that a proper conversation can be held
ALERTNESS		Because the reception is better when stopped
MARK 1 ANSWER		
4223	You are driving in the dark and are	✓ Slow down or stop
CARS1.24	dazzled by the headlights of an	Pull down the sun visor
	oncoming car. You should	Flash your headlights
ALERTNESS		Close your eyes
MARK 1 ANSWER		
4224	You are driving at dusk. Your lights	✓ So that others can see you
CARS1.25	should be switched on	✓ Even when street lights are lit
		Only when street lights are lit
ALERTNESS		Only when others have done so
MARK 2 ANSWERS		
4225	To overtake safely which one of	 Check the speed and position of following traffic
CARS1.26	the following applies?	Steer round the vehicle sharply
		Get in close behind before moving out
ALERTNESS		Cut back in sharply when you have passed the vehicle
MARK 1 ANSWER		
4226	A pelican crossing that crosses the	Two crossings during darkness
CARS2.1	road in a STRAIGHT line and has a	 ✓ One complete crossing
	central traffic island MUST be	Two separate crossings
ATTITUDE	treated as:	One crossing in daylight only
MARK 1 ANSWER		

4007	When at a police a graning the		Cive way to redestrive already on the ereside
4227 CARS2.2	When at a pelican crossing the amber light means you MUST		Give way to pedestrians already on the crossing Stop and wait for the red light
6/11/02.2			Give way to pedestrians waiting to cross
ATTITUDE			Stop and wait for the green lights
MARK 2 ANSWERS			
4228	You are approaching a pelican	<u> </u>	Not move until the green light appears
4228 CARS2.3	crossing. The amber light is		Encourage pedestrians to cross
0,1102.0	showing. You MUST:		Keep on driving
ATTITUDE	0	\checkmark	Stop and wait for the red light even if the crossing is clear
MARK 2 ANSWERS			
4220	Ver ere en an ekine e tekne		
4229 CARS2.4	You are approaching a zebra crossing. Pedestrians are waiting to	\checkmark	Wave at them to cross the road Slow down and prepare to stop
CAR32.4	cross. You should:	•	Use your headlights to indicate they can cross
ATTITUDE			Give way to elderly and infirm only
MARK 1 ANSWER			
4230 CADS2 5	You have stopped at a pedestrian	✓	Wait until they have crossed
CARS2.5	(zebra) crossing to allow		Signal to pedestrians to cross
ATTITUDE	pedestrians to cross. You should:		Wait revving your engine
			Edge your vehicle forward slowly
MARK 1 ANSWER			
4231	You should never wave or urge	✓	There may be another vehicle coming
CARS2.6	people across at a pedestrian		They may not be ready to cross
	crossing because:		It is safer for you to carry on
ATTITUDE			They may not be looking
MARK 1 ANSWER			
4232 CARS2.7	At a Pedestrian (zebra) crossing you should:		Wave pedestrians to cross if you intend to wait for them to cross
			Park only on the zigzag lines on the left
ATTITUDE		\checkmark	Always leave it clear in traffic queues
MARK 1 ANSWER			Rev your engine to encourage pedestrians to cross quickly
4233	You stopped for pedestrians	\checkmark	Be patient and wait
CARS2.8	waiting to cross at a zebra crossing.		Wave them to cross
	They did not start to cross. What		Drive on
ATTITUDE	should you do?	. <u> </u>	Sound your horn
MARK 1 ANSWER			
4234	You may use the 'Two-Second Rule'		When emerging on wet roads
CARS2.9		\checkmark	To keep a safe gap from the vehicle in front
			Before using the 'Mirror - Signal - manoeuvre' routine
ATTITUDE			Before restarting the engine after it has stalled
MARK 1 ANSWER			

4235	When following another vehicle		Drive with rear fog lights off
CARS2.12	whilst driving on the road you		Reverse into a parking space
	should not	\checkmark	Follow vehicle too closely
ATTITUDE			Look through the rear view mirror
MARK 1 ANSWER			
4236	Following this vehicle too closely is		Your engine will overheat
CARS2.14	unwise because:	\checkmark	Your view ahead is reduced
			Your brakes will overheat
ATTITUDE		\checkmark	The driver cannot see you in his mirrors
MARK 2 ANSWERS			
4237	You are following a vehicle on a		Three seconds
CARS2.17	wet and slippery road. You should		Two seconds
	leave a time gap of at least		One second
ATTITUDE		\checkmark	Four seconds
MARK 1 ANSWER			
4238	You are in a line of traffic. The		Move over to a position just left of the centre line of the road
CARS2.19	driver behind you is following very	\checkmark	Slow down gradually increasing the gap between you and the
ATTITUDE	closely. What action should you		vehicle in front
ATTIODE	take?		Signal left and wave the following driver past
MARK 1 ANSWER			Ignore the following driver and continue to drive within the speed limit
4239	You are driving at the legal speed		Maintain your speed to prevent the vehicle from overtaking
CARS2.20	limit. A vehicle comes up quickly		Touch the brakes to show your brake lights
	behind flashingits headlights. You		Accelerate to make a gap behind you
ATTITUDE	should:	\checkmark	Allow the vehicle to overtake
MARK 1 ANSWER			
4240	When are you permitted to exceed	_	When the road is clear
CARS2.22	the maximum speed limit?	\checkmark	At no time
			When overtaking
ATTITUDE			Between midnight and 6 am
MARK 1 ANSWER		_	
4241	A heavy lorry is taking a long time		Change direction
	to overtake you. What should you	\checkmark	Slow down
CARS2.26			
CARS2.26	do?		Hold your speed
CARS2.26			Hold your speed Speed up

4242 CARS2.30 ATTITUDE MARK 2 ANSWERS	Which of the following cars will use blue flashing beacons? When being followed by an	Doctor on call ✓ Police patrol ✓ Ambulance Breakdown recovery Motorway maintenance ✓ Pull over as soon as safely possible to let it pass
CARS2.31 ATTITUDE MARK 1 ANSWER	ambulance showing a flashing blue light you should:	Brake harshly and immediately stop in the road Maintain your speed and course Accelerate fast to get away from it
4244 CARS2.32 ATTITUDE MARK 1 ANSWER	A bus has stopped at a bus stop ahead of you. Its right-hand indicator is flashing. You should	Slow down and then sound your horn✓Slow down and give way if it is safe to do soSound your horn and keep goingFlash your headlights and slow down
4245 CARS2.33 ATTITUDE MARK 1 ANSWER	You should ONLY flash your headlights to other roads users:	To tell them that you have right of wayTo show that you are about to reverseTo show that you are giving way✓To let them know that you are there
4246 CARS2.34 ATTITUDE MARK 1 ANSWER	Why should you use your horn?	 ✓ To alert others of your presence To signal your annoyance To greet other road users To allow you right of way
4247 CARS2.36 ATTITUDE MARK 1 ANSWER	You are in a one-way street and want to turn right. You should place yourself	Just left of the centre line In either lane In the left-hand lane ✓ As close as you safely can to the right hand side of the street
4248 CARS2.37 ATTITUDE MARK 1 ANSWER	You wish to turn right ahead. Why should you take up the proper position in goodtime?	To allow drivers to pass you on the rightTo give a better view into the road that you're joining✓To help other road users know what you intend to doTo allow other drivers to pull out in front of you

4249 CARS2.41 ATTITUDE MARK 2 ANSWERS	When should you give signals?	✓ ✓ —	After checking it is safe to do so, before changing course or direction, turning to the left or right, stopping or moving Only when joining a dual carriageway from a slip road so you don't have to give way. At all times in order to alert other road users including pedestrians of your intended actions. In traffic only during the hours of darkness or in bad weather. To give you priority over other traffic when changing lanes or before pulling out.
4250 CARS3.1 SAFETY AND YOUR VEHICLE MARK 1 ANSWER	Which of these fluids, if allowed to get low, is dangerous?	✓ 	Radiator coolant level Brake fluid level Battery water level Antifreeze level
4251 CARS3.4 SAFETY AND YOUR VEHICLE MARK 2 ANSWERS	Which TWO are adversely affected if the tyres are under-inflated?	✓ ✓ 	Steering Braking Parking Changing gear
4252 CARS3.7 SAFETY AND YOUR VEHICLE MARK 1 ANSWER	It is important that tyre pressure is regularly checked. When should this be done?		When tyres are hotAfter driving at high speedAfter any lengthy journeyWhen tyres are cold
4253 CARS3.8 SAFETY AND YOUR VEHICLE MARK 1 ANSWER	It is very important that tyre pressures are correct. They should be checked at least:	 ✓ — 	Every time the vehicle has an VRT test Once a week Once a month Every time the vehicle is serviced
4254 CARS3.9 SAFETY AND YOUR VEHICLE MARK 2 ANSWERS	Driving with under-inflated (low) tyres can affect:	✓ ✓	Oil pressure Braking Fuel consumption Engine temperatures
4255 CARS3.18 SAFETY AND YOUR VEHICLE MARK 1 ANSWER	When MUST you use dipped lights during the day?	 ✓ 	When parking Along narrow streets In poor visibility All the time

4256	How can you as a vehicle driver	<u> </u>	By servicing your vehicle properly
CARS3.23	help the environment?	•	By gentle acceleration
SAFETY AND YOUR			By harsh acceleration By driving faster
VEHICLE		<u> </u>	By reducing your speed
MARK 3 ANSWERS		-	By using leaded fuel
			by using leaded rule
4257	Motor vehicles can harm the	\checkmark	Using up natural resources
CARS3.27	environment resulting in:	\checkmark	Damage to buildings
			Less use of electric vehicles
SAFETY AND YOUR VEHICLE			Improved public transport
			Reduced health risks
MARK 3 ANSWERS		\checkmark	Air pollution
4258	To reduce the damage your vehicle		Use busy routes
CARS3.28	causes to the environment you	\checkmark	Plan well ahead
0, 1100120	should:	\checkmark	Brake in good time
SAFETY AND YOUR		\checkmark	Avoid harsh acceleration
VEHICLE			Use narrow side streets
MARK 3 ANSWERS			
4259	You will help your environment if		Accelerate and brake sharply
CARS3.29	you:		Drive continually using full choke
			Reduce the tyre pressure
SAFETY AND YOUR VEHICLE		\checkmark	Walk or cycle when you can
MARK 1 ANSWER			
1200			
4260 CARS2 20	To belo the environment yes		Empty the boot of unnecessary weight
CARS3.30	To help the environment you should NOT:	•	Use your vehicle for very short journeys Walk cycle or use public transport
SAFETY AND YOUR			Remove your roof rack when unloaded
VEHICLE			Kentove your foor fack when unloaded
MARK 1 ANSWER			
4261	Excessive or uneven wear on the		The exhaust system
CARS3.31	tyres can be caused by faults in:	\checkmark	The suspension
			The accelerator
SAFETY AND YOUR VEHICLE			The gearbox
		\checkmark	Wheel alignment
MARK 3 ANSWERS		\checkmark	The braking system
4262	Which of the following will reduce	\checkmark	Planning well ahead
CARS3.33	fuel consumption?	\checkmark	Reducing your road speed
			Rapid acceleration
SAFETY AND YOUR			Short journeys with a cold engine
VEHICLE			Driving in lower gears
MARK 2 ANSWERS			Late and harsh braking

4263	You should NOT sound your horn:		Between 11.30 pm and 7 am in a built-up area
CARS3.38			At any time in a built-up area
			Between 10 pm and 6 am in a built-up area
SAFETY AND YOUR VEHICLE		✓	Between 11.00 pm and 6 am in a built-up area
MARK 1 ANSWER			
4264	In some residential roads you will		80 kph
CARS3.45	find a speed limit of:		60 kph
SAFETY AND YOUR		•	35 kph
VEHICLE			50 kph
MARK 1 ANSWER			
4265	Road humps, chicanes and		At toll-bridge approaches only
CARS3.46	narrowing are:		Used to increase traffic speed
			Always at major road works
SAFETY AND YOUR VEHICLE		✓	Traffic calming measures
MARK 1 ANSWER			
4266	You enter a road where there are	✓	Maintain a reduced speed throughout
CARS3.47	road humps. You should:		Drive slowly at school times only
0, (100). 17			Always keep to the maximum legal speed
SAFETY AND YOUR			Accelerate quickly between each one
VEHICLE			
MARK 1 ANSWER			
4267	If you are on a good dry road		96 metres (315 feet)
CARS4.5	surface and your vehicle has good		53 metres (174 feet)
SAFETY MARGINS	brakes and tyres. What is the overall stopping distance at 48		36 metres (118 feet)
	kph?	•	23 metres (75 feet)
MARK 1 ANSWER			
4268	Braking hard at a high speed on a		Corner safely
CARS4.6	sharp bend can make your vehicle:	v	Unstable
SAFETY MARGINS			Stall More stable
MARK 1 ANSWER			IVIDIE SLADIE
WARK I ANSWER			
4260	When driving in fag which of the		Lico sido lights only
4269 CARS4.7	When driving in fog which of the following measures are correct?	\checkmark	Use side lights only Use dipped headlights Text
UN104.7		-	Keep close to the car in front
SAFETY MARGINS		\checkmark	Slow down
MARK 3 ANSWERS			Use headlights on full beam
WANK 3 ANSWERS		\checkmark	Allow more time for your journey
			Allow more time for your journey

4270	The 'two cocord rule' allows you	✓	Keep a safe distance from the car in front
4270 CARS4.10	The 'two-second rule' allows you to:		Check your mirrors
CAN54.10		. <u> </u>	Check your blind spot Keep the correct distance from the kerb
SAFETY MARGINS		. <u> </u>	keep the correct distance from the kerb
MARK 1 ANSWER			
4271	Your overall stepping distance will	\checkmark	In the rain
4271 CARS4.11	Your overall stopping distance will be longer when driving:	•	In strong winds
CAN54.11	be longer when driving.	. <u> </u>	At night
SAFETY MARGINS		. <u> </u>	In fog
MARK 1 ANSWER			
4272	You are driving in heavy rain. Your		Brake firmly to reduce speed
CARS4.14	steering suddenly becomes very		Apply gentle acceleration
SAFETY MARGINS	light. You should:		Steer towards the side of the road
		•	Ease off the accelerator
MARK 1 ANSWER			
4273	The MAIN cause of skidding is:		The road
CARS4.16		✓	The driver
SAFETY MARGINS			The vehicle
			The weather
MARK 1 ANSWER			
4274	If you are at a junction with limited		Be ready to move off quickly
CARS4.20	visibility you should:		Creep forward looking to the left
SAFETY MARGINS			Creep forward looking to the right Creep forward looking both ways
MARK 1 ANSWER		•	Cleep for ward fooking both ways
4275	In very hot weather the road		The windscreen
CARS4.21	surface can get soft. Which TWO of	✓	The steering
SAFETY MARGINS	the following will be affected most?		The suspension
		•	The braking
MARK 2 ANSWERS			
4276	Your indicators may be difficult to		Turn as quickly as you can
CARS4.22	see in bright sunlight. What should	\checkmark	Give an arm signal as well as using your indicator
	you do?		Touch the brake several times to show the stop lamp(s)
SAFETY MARGINS		_	Use the indicator earlier
MARK 1 ANSWER			

4277	How can you use the engine of		By selecting neutral gear
CARS4.25	your vehicle as a brake?		By changing to a higher gear
			By selecting reverse gear
SAFETY MARGINS MARK 1 ANSWER		 ✓ 	By changing to a lower gear
4278	You are driving in a built-up		top and check both pavements
CARS4.27	residential area. You are		Wait for any pedestrians to cross
	approaching road humps. You	\checkmark	Slow your vehicle right down
SAFETY MARGINS	should:		Move across to the left-hand side of the road
MARK 1 ANSWER			
4279	When approaching a right-hand		To be positioned safely if the vehicle skids
CARS4.28	bend you should keep well to the		To let faster traffic from behind overtake
	left. Why is this?		To overcome the effect of the road's slope
SAFETY MARGINS		✓	To improve your view of the road
4280	You are approaching a right-hand		Keep well to the right to make the bend less sharp
CARS4.29	bend. You should:	✓	Keep well to the left for a better view around the bend
			Keep well to the right to avoid anything in the gutter
SAFETY MARGINS			Keep well to the left as it makes the bend faster
MARK 1 ANSWER			
4281	You should not overtake when:		Driving up a long hill
CARS4.30			In a one-way street
SAFETY MARGINS		<u> </u>	The view ahead is blocked
SAFETT MARGINS		<u> </u>	Approaching a junction
MARK 3 ANSWERS		✓	Intending to turn left shortly afterwards
4282	A driver can only read a number	✓	All the time when driving
CARS5.3	plate at the required distance with		Only in poor visibility
HAZARD	glasses on. The glasses should be		Only when reversing
AWARENESS	worn:		Only when driving long distances
MARK 1 ANSWER			
4283	You are about to drive home. You		Drive home at night
CARS5.4	cannot find the glasses you need to		Borrow a friend's glasses and drive home
	wear when driving. You should:		Drive home slowly keeping to quite roads
HAZARD			Lind a way of gotting homo without driving
HAZARD AWARENESS		•	Find a way of getting home without driving

MARK 3 ANSWERS		✓	Drugs
AWARENESS			Tinted windows
HAZARD	than alcoholic drinks?		Contact lenses
CARS5.10	concentration when driving other	\checkmark	Tiredness
4289	What else can seriously affect your	✓	Loud music
MARK 1 ANSWER			
AWARENESS			
HAZARD	course of action?	✓	Avoid mixing your alcoholic drinks Not drink any alcohol at all
снпээ.9	know that you will have to drive in the evening. What is your best		Have some milk before drinking alcohol
4288 CARS5.9	You are invited to a pub lunch. You know that you will have to drive in		Eat a hot meal with your alcohol drinks
MARK 3 ANSWERS		\checkmark	Slow down your reactions to hazards
HAZARD AWARENESS		√	Worsen your judgment of speed
			Increase the speed of your reactions
CARS5.8	likely to:		Improve your awareness of danger
4287	Drinking any amount of alcohol is	~	Give a false sense of confidence
MAIN S ANSWERS		✓	Reduce co-ordination
MARK 3 ANSWERS			Increase concentration
HAZARD AWARENESS			Faster reactions
	driving?		Colour blindness
CARS5.7	effects of drinking alcohol on	✓	Increased confidence
4286	Which THREE of these are likely	✓	Poor judgment
MARK 3 ANSWERS			
AWARENESS		✓	A false sense of confidence
HAZARD			Greater awareness of danger Faster reactions
CARS5.6	alcohol and driving?	✓	Poor judgment of speed
4285	Which THREE result from drinking	√	Less control
MARK 1 ANSWER		V	meters (67 feet) without them
AWARENESS			You cannot read a vehicle number plate from distance of 20.5
HAZARD			You are the holder of an orange badge
CARS5.5	lenses when driving on public roads if:		You cannot read a vehicle number plate from a distance of 36 meters (120 feet) without them
4284 CADSE E	You MUST wear glasses or contact		There is an eyesight problem in your family

4290	How does alcohol affect your		It improves your co-ordination
CARS5.11	driving?		It increases your awareness
			It speeds up your reactions
HAZARD AWARENESS		\checkmark	It reduces your concentration
AWARENESS			

4291 CARS5.12 HAZARD AWARENESS MARK 2 ANSWERS 4292 CARS5.13 HAZARD AWARENESS MARK 1 ANSWER	After drinking alcohol heavily you should not drive the following day. Why is this? What advice should you give to a driver who has had a few alcoholic drinks at a party?	 ✓ Your concentration may still be badly affected ✓ You may still be over the legal limit You will be well under the legal limit Your concentration will not be badly affected Wait a short while and then drive home Drive home carefully and slowly ✓ Go home by public transport Have a strong cup of coffee and then drive home
4293 CARS5.14 HAZARD AWARENESS MARK 1 ANSWER	You go to a social event and need to drive a short time after. What precautions should you take?	Drink plenty of milk before drinking alcohol Drink plenty of coffee after drinking alcohol ✓ Avoid drinking alcohol completely Avoid drinking alcohol on an empty stomach
4294 CARS5.15 HAZARD AWARENESS MARK 2 ANSWERS	It is eight hours since you last had an alcoholic drink. Which TWO of the following applies?	You will have no alcohol in your system You will certainly be under the legal limit ✓ You may still be unfit to drive ✓ You may still be over the legal limit
4295 CARS5.16 HAZARD AWARENESS MARK 1 ANSWER	Your doctor has given you a course of medicine. Why should you ask if it is OK to drive?	The medicine you take may affect your hearing You will have to let your insurance company know about the medicine ✓ Some types of medicine can cause your reactions to slow down Drugs make you a better driver by quickening your reactions
4296 CARS5.17 HAZARD AWARENESS MARK 1 ANSWER	You have been taking medicine for a few days which made you feel drowsy. Today you feel better but still need to take the medicine. You should only drive:	If someone goes with you At night on quiet roads If driving is really necessary ✓ After checking with your doctor
4297 CARS5.18 HAZARD AWARENESS MARK 1 ANSWER	You become ill. A doctor prescribes drugs which are likely to affect your driving. You should:	Never drive at more than 30 kph Drive only if someone is with you ✓ Not drive yourself Aviod busy roads

CARS5.19 ability to drive may be impaired. You MUST: Only take smaller doses of any medicines AWARENESS You MUST: Not drive after taking certain medicines AWARENESS See your doctor each time before you drive 4300 You are taking drugs that are likely to affect your driving. What should you do? ✓ Seek medical advice before driving HAZARD AWARENESS You are taking drugs that are likely to affect your driving. What should you do? ✓ Seek medical advice before driving 4301 If you are feeling tired it is best to stop as soon as you can. Until then you should: ✓ Seek penaging speed to improve concentration 4302 Your reaction will be much slower AWARENESS In rain 4302 Your reaction will be much slower when driving: In rain HAZARD AWARENESS Your seconcentration while driving? ✓ Using a mobile phone 4303 Which THREE are likely to make you lose concentration while driving? ✓ Using a mobile phone 4304 A driver pulls out of a side road in front of you. You have to brake hard. You should ✓ Ignore the error and stay calm 4304 A driver pulls out of a side road in front of you. You have to brake hard. You should ✓ Ignore the error and stay calm 4304 A driver pulls out of a side road in front of you. You have to brake hard. You should <	4298	During periods of illness your		Take all your medicines with you when you drive
HAZARD AWMRENESS See your doctor each time before you drive 4300 You are taking drugs that are likely to affect your driving. What should you do? ✓ See kemedical advice before driving 4300 You are taking drugs that are likely to affect your driving. What should you do? ✓ See kemedical advice before driving 4301 to affect your driving. What should you do? ✓ See kemedical advice before driving 4301 to affect your driving. What should you do? If you are feeling tired it is best to stop as soon as you can. Until then you should: Keep changing speed to improve concentration 4301 ff you are feeling tired it is best to stop as soon as you can. Until then you should: Keep changing speed to find a stopping place quickly HAZARD AWARENESS Your reaction will be much slower when driving: In rain 4302 Your reaction will be much slower when driving: In rain HAZARD AWARENESS You reaction while driving? ✓ Using a mobile phone 4303 Which THREE are likely to make you lose concentration while driving? ✓ Using a mobile phone 4304 A driver pulls out of a side road in road road maps ✓ Ignore the error and stay calm 4304 A driver pulls out of a side road in hard. You should ✓ Igno	CARS5.19			
AWARENESS See your doctor each time before you drive 4300 You are taking drugs that are likely to affect your driving. What should you do? ✓ Seek medical advice before driving 4300 CARS5.21 to affect your driving. What should you do? ✓ Seek medical advice before driving HAZARD You are taking drugs that are likely to affect your driving. What should you do? ✓ Seek medical advice before driving HAZARD to affect your driving. What should you do? Only drive if accompanied by a full licence-holder HAZARD Stop as soon as you can. Until then you should: Exerpt the steering wheel HAZARD you should: ✓ Ensure a supply of fresh air 4302 Your reaction will be much slower when driving: In rain HAZARD Too quickly In fog HAZARD ✓ Using a mobile phone Ving your wing mirror Using your wing in your wing mirror Using your windscreen washers ✓ Looking at road maps 4303 A driver pulls out of a side road in front of you. You have to brake hard. You should ✓ Ignore the error and stay calm 4304 A driver pulls out of a side road in front of you. You have to brake hard. You should ✓ Ignore the error and stay calm 4304 A driver pulls out of a side road in front of you. You hav		You MUST:	\checkmark	Not drive after taking certain medicines
Adams 2 ANSWERS				See your doctor each time before you drive
4300 CARSS.21 HAZARD AWARENESS You are taking drugs that are likely to affect your driving. What should you do? ✓ Seek medical advice before driving Drive only for short distances Only drive if accompanied by a full licence-holder Limit your driving to essential journeys 4301 CARSS.22 HAZARD AWARENESS If you are feeling tired it is best to stop as soon as you can. Until then you should: Keep changing speed to improve concentration Gently tap the steering wheel HAZARD AWARENESS Your reaction will be much slower when driving: In rain Too quickly In fog 4302 CARSS.23 Your reaction will be much slower when driving: In rain Too quickly In fog HAZARD AWARENESS Which THREE are likely to make you lose concentration while driving? ✓ Using a mobile phone Looking in your wing mirror Using your windscreen washers 4304 CARSS.26 A driver pulls out of a side road in front of you. You have to brake hard. You should ✓ Ignore the error and stay calm Overtake as soon as possible Sound your horn to show your annoyance	AWARENESS		\checkmark	Be medically fit to drive
CARSS.21 to affect your driving. What should you do? Drive only for short distances HAZARD AWARENESS Only drive if accompanied by a full licence-holder Limit your driving to essential journeys Limit your driving to essential journeys 4301 If you are feeling tired it is best to stop as soon as you can. Until then you should: Keep changing speed to improve concentration GARS5.22 stop as soon as you can. Until then you should: Gently tap the steering wheel HAZARD AWARENESS Your reaction will be much slower when driving: In rain 4302 Your reaction will be much slower when driving: In rain HAZARD AWARENESS You lose concentration while driving? In fag 4303 Which THREE are likely to make you lose concentration while driving? ✓ Using a mobile phone Looking in your windscreen washers ✓ Looking at road maps 4304 A driver pulls out of a side road in front of you. You have to brake hard. You should ✓ Ignore the error and stay calm 4304 A driver pulls out of a side road in front of you. You should ✓ Ignore the error and stay calm 4204 A driver pulls out of a side road in front of you. You should ✓ Ignore the error and stay calm HAZARD AWARENESS A driver pulls out of a side road in front of you. You have to	MARK 2 ANSWERS			
CARS5.21 to affect your driving. What should you do? Drive only for short distances HAZARD AWARENESS Only drive if accompanied by a full licence-holder HAZARD AWARENESS Limit your driving to essential journeys 4301 If you are feeling tired it is best to stop as soon as you can. Until then you should: Keep changing speed to improve concentration HAZARD AWARENESS Stop as soon as you can. Until then you should: Gently tap the steering wheel HAZARD AWARENESS Your reaction will be much slower when driving: In rain HAZARD AWARENESS Your reaction will be much slower when driving: In rain HAZARD AWARENESS Your sector make you lose concentration while driving? In fag 4303 Which THREE are likely to make you lose concentration while driving? ✓ Using a mobile phone HAZARD AWARENESS Which THREE are likely to make you lose concentration while driving? ✓ Using a mobile phone Looking in your windscreen washers ✓ Looking at road maps 4304 A driver pulls out of a side road in front of you. You have to brake hard. You should ✓ Ignore the error and stay calm HAZARD AWARENESS A driver pulls out of a side road in front of you. You have to brake hard. You should ✓ Ignore the error and stay calm 4304 A driver pulls o	4300	You are taking drugs that are likely	✓	Seek medical advice before driving
HAZARD You do? Only drive if accompanied by a full licence-holder HAZARD Limit your driving to essential journeys MARK LANSWER If you are feeling tired it is best to stop as soon as you can. Until then you should: Keep changing speed to improve concentration HAZARD Gently tap the steering wheel Increase your speed to find a stopping place quickly HAZARD ✓ Ensure a supply of fresh air 4302 Your reaction will be much slower when driving: In rain HAZARD AWARENESS Too quickly In fog 4303 Which THREE are likely to make you lose concentration while driving? ✓ Using a mobile phone Looking in your windscreen washers ✓ Listening to loud music 4304 A driver pulls out of a side road in front of you. You have to brake hard. You should ✓ Ignore the error and stay calm 4304 A driver pulls out of a side road in front of you. You have to brake hard. You should ✓ Ignore the error and stay calm 4304 A driver pulls out of a side road in front of you. You have to brake hard. You should ✓ Ignore the error and stay calm HAZARD AWARENESS Sound your horn to show your annoyance Flash your lights to show your annoyance	CARS5.21	,		
HAZARD AWARENESS Limit your driving to essential journeys 4301 If you are feeling tired it is best to stop as soon as you can. Until then you should: Keep changing speed to improve concentration HAZARD AWARENESS Stop as soon as you can. Until then you should: Increase your speed to find a stopping place quickly HAZARD AWARENESS Your reaction will be much slower when driving: In rain HAZARD AWARENESS Your reaction will be much slower when driving: In rain HAZARD AWARENESS Your reaction will be much slower when driving: In rain HAZARD AWARENESS Your reaction will be much slower when driving: In rain HAZARD AWARENESS Your reaction will be much slower when driving: In rain HAZARD AWARENESS Your reaction will be much slower when driving: In rain HAZARD AWARENESS Your reaction will be much slower when driving? In rain 4303 Which THREE are likely to make driving? ✓ Using a mobile phone Looking in your wing mirror Using your windscreen washers ✓ Listening to loud music ✓ Looking at road maps 4304 A driver pulls out of a side road in front of you. You have to brake hard. You should ✓ Ignore the error and stay calm Overtake as soon as possible Sound your horn to show your annoyance		you do?		•
4301 If you are feeling tired it is best to stop as soon as you can. Until then you should: Keep changing speed to improve concentration HAZARD AWARENESS Stop as soon as you can. Until then you should: Increase your speed to find a stopping place quickly #AZARD AWARENESS Your reaction will be much slower when driving: In rain #AZARD AWARENESS Your reaction will be much slower when driving: In rain #AZARD AWARENESS Your seation will be much slower when driving: In rain #AZARD AWARENESS Your seation will be much slower when driving: In rain #AZARD AWARENESS Your seation will be much slower when driving: In fag #AZARD AWARENESS ✓ Using a mobile phone CARS5.24 You lose concentration while driving? ✓ Using a mobile phone Looking in your windscreen washers ✓ Looking at road maps #AZARD AWARENESS A driver pulls out of a side road in front of you. You have to brake hard. You should ✓ Ignore the error and stay calm Overtake as soon as possible Sound your horn to show your annoyance Flash your lights to show your annoyance				Limit your driving to essential journeys
CARS5.22 stop as soon as you can. Until then you should: Gently tap the steering wheel HAZARD you should: Increase your speed to find a stopping place quickly ✓ Ensure a supply of fresh air 4302 Your reaction will be much slower when driving: In rain HAZARD when driving: In rain HAZARD when driving: Too quickly HAZARD when driving: In fag HAZARD when driving: Vour reaction will be much slower when driving: HAZARD when driving: In fag HAZARD when driving: Vour reaction will be much slower when driving: HAZARD when driving: Vour reaction while driving? Vulose concentration while driving? ✓ Using a mobile phone Looking in your wing mirror Using your windscreen washers ✓ HAZARD AWARENESS ✓ MARK 3 ANSWERS A driver pulls out of a side road in forn of you. You have to brake hard. You should ✓ HAZARD AWARENESS A driver pulls out of a side road in hard. You should ✓ HAZARD AWARENESS Flash your lights to show your annoyance Flash your lights to show your annoyance	MARK 1 ANSWER			
CARS5.22 stop as soon as you can. Until then you should: Gently tap the steering wheel HAZARD you should: Increase your speed to find a stopping place quickly ✓ Ensure a supply of fresh air 4302 Your reaction will be much slower when driving: In rain HAZARD wwareness Your reaction will be much slower when driving: In rain HAZARD wwareness Your reaction will be much slower when driving: In rain 4303 Which THREE are likely to make you lose concentration while driving? ✓ Using a mobile phone HAZARD AWARENESS You lose concentration while driving? ✓ Using your windscreen washers ✓ Listening to loud music ✓ Looking at road maps MARK 3 ANSWERS A driver pulls out of a side road in Ard. You should ✓ Ignore the error and stay calm 4304 A driver pulls out of a side road in Ard. You should ✓ Ignore the error and stay calm AWARENESS Ardiver hard. You should ✓ Ignore the error and stay calm Flash your lights to show your annoyance Flash your lights to show your annoyance	4301	If you are feeling tired it is best to		Keep changing speed to improve concentration
HAZARD AWARENESS You should: Increase your speed to find a stopping place quickly #AZARD AWARENESS ✓ Ensure a supply of fresh air 4302 Your reaction will be much slower when driving: In rain 4302 Your reaction will be much slower when driving: In rain HAZARD AWARENESS Too quickly In fog #AZARD AWARENESS ✓ If tired 4303 Which THREE are likely to make you lose concentration while driving? ✓ Using a mobile phone HAZARD AWARENESS Using your windscreen washers ✓ Listening to loud music MARK 3 ANSWERS A driver pulls out of a side road in front of you. You have to brake hard. You should ✓ Ignore the error and stay calm 4304 AWARENESS A driver pulls out of a side road in front of you. You have to brake hard. You should ✓ Ignore the error and stay calm 4304 AWARENESS A driver pulls out of a side road in front of you. You have to brake hard. You should ✓ Ignore the error and stay calm AWARENESS Flash your lights to show your annoyance Flash your lights to show your annoyance				
HAZARD AWARENESS AWARENESS ✓ HAZARD Your reaction will be much slower When driving: In rain Too quickly In fog HAZARD ✓ HAZARD ✓ WARK 1 ANSWER In rain 4303 Which THREE are likely to make ✓ You lose concentration while ✓ Using a mobile phone CARS5.24 You lose concentration while ✓ HAZARD Vour indicate are likely to make ✓ WARK 1 ANSWER ✓ Using a mobile phone CARS5.24 You lose concentration while ✓ HAZARD Vour ing? ✓ HAZARD ✓ Listening to loud music WARK 3 ANSWERS ✓ Looking at road maps 4304 A driver pulls out of a side road in ✓ Ignore the error and stay calm CARS5.26 front of you. You have to brake Sound your horn to show your annoyance HAZARD AWARENESS Sound your lights to show your annoyance				
AWARENESS MARK 1 ANSWER 4302 Your reaction will be much slower In rain CARS5.23 when driving: Too quickly HAZARD in fog AWARENESS ✓ If tired MARK 1 ANSWER ✓ 4303 Which THREE are likely to make you lose concentration while ✓ driving? ✓ HAZARD AWARENESS MARK 3 ANSWERS 4304 A driver pulls out of a side road in CARS5.26 hard. You should ✓ Ignore the error and stay calm Overtake as soon as possible Sound your horn to show your annoyance		-	\checkmark	
4302 CARS5.23 Your reaction will be much slower when driving: In rain HAZARD AWARENESS Too quickly HAZARD AWARENESS In fog 4303 CARS5.24 Which THREE are likely to make you lose concentration while driving? ✓ HAZARD AWARENESS Which THREE are likely to make you lose concentration while driving? ✓ Using a mobile phone Looking in your wing mirror Using your windscreen washers ✓ HAZARD AWARENESS A driver pulls out of a side road in front of you. You have to brake hard. You should ✓ Ignore the error and stay calm Overtake as soon as possible Sound your horn to show your annoyance	AWARENESS			
CARS5.23 when driving: Too quickly HAZARD AWARENESS In fog MARK 1 ANSWER ✓ If tired 4303 Which THREE are likely to make you lose concentration while driving? ✓ Using a mobile phone Looking in your wing mirror Using your wing mirror Using your windscreen washers ✓ Listening to loud music MARK 3 ANSWERS ✓ Looking at road maps 4304 A driver pulls out of a side road in front of you. You have to brake hard. You should ✓ Ignore the error and stay calm Vertake as soon as possible Sound your horn to show your annoyance Flash your lights to show your annoyance	MARK 1 ANSWER			
CARS5.23 when driving: Too quickly HAZARD In fog AWARENESS ✓ MARK 1 ANSWER ✓ 4303 Which THREE are likely to make You lose concentration while ✓ driving? ✓ HAZARD AWARENESS MARK 3 ANSWERS 4304 A driver pulls out of a side road in front of you. You have to brake hard. You should HAZARD AWARENESS	4302	Your reaction will be much slower		In rain
HAZARD In fog AWARENESS ✓ If tired 4303 Which THREE are likely to make ✓ Using a mobile phone CARS5.24 you lose concentration while Looking in your wing mirror driving? Using your windscreen washers HAZARD ✓ Listening to loud music AWARENESS ✓ Looking at road maps MARK 3 ANSWERS ✓ Ignore the error and stay calm 4304 A driver pulls out of a side road in front of you. You have to brake hard. You should ✓ Ignore the error and stay calm Vertake as soon as possible Sound your horn to show your annoyance Sound your lights to show your annoyance				
HAZARD AWARENESS ✓ If tired 4303 CARS5.24 you lose concentration while driving? ✓ Using a mobile phone Looking in your wing mirror HAZARD AWARENESS ✓ Using a mobile phone Looking in your wing mirror MARK 3 ANSWERS ✓ Listening to loud music 4304 CARS5.26 A driver pulls out of a side road in front of you. You have to brake hard. You should ✓ Ignore the error and stay calm ✓ Using vour horn to show your annoyance ✓ Ignore the stop your annoyance		5 when driving.		* *
AWARENESS MARK 1 ANSWER 4303 Which THREE are likely to make you lose concentration while driving? HAZARD AWARENESS ✓ Using a mobile phone Looking in your wing mirror MARK 3 ANSWERS ✓ Using your windscreen washers 4304 A driver pulls out of a side road in CARS5.26 ✓ Ignore the error and stay calm 4304 A driver pulls out of a side road in CARS5.26 ✓ Ignore the error and stay calm HAZARD AWARENESS ✓ Ignore the error and stay calm HAZARD AWARENESS ✓ Ignore the error and stay calm Flash your lights to show your annoyance Flash your lights to show your annoyance			\checkmark	-
4303 CARS5.24 Which THREE are likely to make you lose concentration while driving?✓Using a mobile phone Looking in your wing mirror Using your windscreen washers ✓HAZARD AWARENESS MARK 3 ANSWERS✓Listening to loud music ✓✓4304 CARS5.26 HAZARD AWARENESSA driver pulls out of a side road in front of you. You have to brake hard. You should✓Ignore the error and stay calm Overtake as soon as possible Sound your horn to show your annoyance Flash your lights to show your annoyance	AWARENESS			
CARS5.24you lose concentration while driving?Looking in your wing mirror Using your windscreen washersHAZARD AWARENESS✓Listening to loud music ✓MARK 3 ANSWERS✓Listening to loud music4304 CARS5.26A driver pulls out of a side road in front of you. You have to brake hard. You should✓HAZARD AWARENESS✓Ignore the error and stay calm Overtake as soon as possibleHAZARD AWARENESS✓Sound your horn to show your annoyance	MARK 1 ANSWER			
CARS5.24you lose concentration while driving?Looking in your wing mirror Using your windscreen washersHAZARD AWARENESS✓Listening to loud music ✓MARK 3 ANSWERS✓Listening to loud music4304 CARS5.26A driver pulls out of a side road in front of you. You have to brake hard. You should✓HAZARD AWARENESS✓Ignore the error and stay calm Overtake as soon as possible Sound your horn to show your annoyanceHAZARD AWARENESSHAZARD Flash your lights to show your annoyance	4303	Which THREE are likely to make	✓	Using a mobile phone
HAZARD AWARENESSUsing your windscreen washersHAZARD AWARENESS✓MARK 3 ANSWERS✓4304 CARS5.26A driver pulls out of a side road in front of you. You have to brake hard. You should✓HAZARD AWARENESS✓HAZARD HAZARD HAZARD✓HAZARD HAZARD HAZARD	CARS5.24			
AWARENESS ✓ Listening to foud music MARK 3 ANSWERS ✓ Looking at road maps 4304 A driver pulls out of a side road in ✓ Ignore the error and stay calm CARS5.26 front of you. You have to brake hard. You should ✓ Ignore the error and stay calm HAZARD AWARENESS ✓ Sound your horn to show your annoyance Flash your lights to show your annoyance		driving?		
MARK 3 ANSWERS ✓ Looking at road maps 4304 A driver pulls out of a side road in ✓ Ignore the error and stay calm CARS5.26 front of you. You have to brake hard. You should ✓ Ignore the error and stay calm HAZARD AWARENESS Sound your horn to show your annoyance Flash your lights to show your annoyance			\checkmark	Listening to loud music
MARK 3 ANSWERS 4304 A driver pulls out of a side road in CARS5.26 front of you. You have to brake hard. You should ✓ HAZARD AWARENESS	AWARENESS		\checkmark	Looking at road maps
CARS5.26 front of you. You have to brake hard. You should Overtake as soon as possible HAZARD AWARENESS Sound your horn to show your annoyance	MARK 3 ANSWERS			
CARS5.26front of you. You have to brake hard. You shouldOvertake as soon as possibleHAZARD AWARENESSSound your horn to show your annoyanceFlash your lights to show your annoyance	4304	A driver pulls out of a side road in	✓	Ignore the error and stay calm
HAZARD Flash your lights to show your annoyance	CARS5.26	-		
HAZARD Flash your lights to show your annoyance		•		
MARK 1 ANSWER	MARK 1 ANSWER			

4305 CARS5.27	A car driver pulls out causing you to brake. You should:	\checkmark	Keep calm and not retaliate	
			Flag the driver down and explain the mistake	
			Drive close behind and sound your horn	
HAZARD AWARENESS			Overtake and sound your horn	
AWARENESS				
MARK 1 ANSWER				

4306	Another driver does something		Sound your horn	
CARS5.28	that upsets you. You should:		Flash your headlights several times	
			Let them know how you feel	
HAZARD AWARENESS		✓	Try not to react	
MARK 1 ANSWER				
4307	An elderly person's driving ability		Give signals correctly	
CARS5.29	could be affected because they		Understand road signs	
	may be unable to:	\checkmark	React very quickly	
HAZARD AWARENESS			Obtain car insurance	
MARK 1 ANSWER				
4308	You take the wrong route and find		Turn around and drive against the one-way	
CARS5.30	you are well into a one-way street.		Reverse out of the road	
	You should:	\checkmark	Continue to the end of the one-way street	
HAZARD AWARENESS			Reverse into a driveway	
MARK 1 ANSWER				
4309 CARS5.31	What is the maximum permissible alcohol level above which a driver		Breath alcohol level of 20 mg/100ml or blood alcohol level of 60mm/100ml.	
HAZARD	must not drive?	✓	Breath alcohol level of 35 mg/100ml or blood alcohol level of 80mg/100ml.	
AWARENESS			Breath alcohol level of 45 mg/100ml or blood alcohol level of	
MARK 1 ANSWER			90mm/100ml.	
			Breath alcohol level of 25 mg/100ml or blood alcohol level of 70mg/100ml.	
4310	You are driving on a quiet country		Horse riders	
CARS6.1	road. What should you expect to		Bicycles	
VULNERABLE ROAD	see coming towards you on YOUR side of the road?	✓	Pedestrians	
USERS	Side of the fodu!		Motorcycles	

USERS

4311 CARS6.2

2 Which sign means that there may be people walking along the road?

VULNERABLE ROAD USERS









4312 You are turning left into a side roa CARS6.4 and find pedestrians that are crossing. You must:			Switch on your hazard lights Sound your horn Wave them on Wait for them to cross
USERS MARK 1 ANSWER			
4313	You are turning left at a junction.		Blow your horn and proceed
CARS6.5	Pedestrians have suddenly started		Stop and wave at them to cross
	to cross the road. You should:		Go on giving them plenty of room
VULNERABLE ROAD USERS		\checkmark	Give way to them
MARK 1 ANSWER			
4314	You want to emerge from a		Stop get out and look along the main road to check
CARS6.10	junction but your view is partly		Sound your horn and pull out if there is no reply
	restricted by parked vehicles. What		Move out quickly but be prepared to stop
VULNERABLE ROAD USERS	should you do?	\checkmark	Stop then move slowly forward until you have a clear view
MARK 1 ANSWER			

4245			The shareh for a second sector for
4315 You are at the front of a queue of CARS6.11 traffic waiting to turn right into a side road. Why is it important to	•	<u> </u>	To check for emerging traffic To check for overtaking vehicles
	-	To make sure the side road is clear	
VULNERABLE ROAD	check your right mirror just before		To look for pedestrians about to cross
USERS	turning?		
MARK 1 ANSWER			
4316	What should a driver do at a		Move off
CARS6.13	pelican crossing when the red and		Always wait for the green light before proceeding
000120	amber lights are on?	\checkmark	Give way to any pedestrians on the crossing
VULNERABLE ROAD USERS	0.000		Signal the pedestrian to cross
MARK 1 ANSWER			
4017	Now have storned at a police of		Drive in front of the norman
4317 CARS6.14	You have stopped at a pelican crossing. A disabled person is		Drive in front of the person
CAN30.14	crossing slowly in front of you. The	\checkmark	Edge forward slowly Allow the person to cross
VULNERABLE ROAD	lights have now changed to green.	-	Sound your horn
USERS	You should:		•
MARK 2 ANSWERS		• 	Be patient
			Drive behind the person
4318	As you approach a pelican crossing		Flash your lights in case they have not heard you
CARS6.15	the lights change to green but		Rev your engine to make them hurry
0, 1100110	elderly people are halfway across.		Wave them to cross as quickly as they can
VULNERABLE ROAD	You should:	\checkmark	Wait because they will take longer to cross
USERS MARK 1 ANSWER			, ,
4319	Look at this picture. What is the		The car on the left may move off
CARS6.16	danger you should be most aware		The driver of the ice cream van may get out
	of?		The ice cream van may move off
VULNERABLE ROAD USERS		\checkmark	The child may run out into the road
MARK 1 ANSWER			
4220			
4320 CARSE 17	You are driving past parked cars.		Brake sharply and flash your headlights
CARS6.17	You notice a wheel of a bicycle sticking out between them. What		Slow down and wave the cyclist across
VULNERABLE ROAD	should you do?		Accelerate past quickly and sound your horn Slow down and be prepared to stop for a cyclist
USERS			
MARK 1 ANSWER			
4321	You are driving past a lane of		Stop and wave the children across to fetch their ball
CARS6.18	parked cars and you notice a ball		Continue driving at the same speed and flash your headlights
-	bouncing out into the road ahead.	\checkmark	Slow down and be prepared to stop for children
VULNERABLE ROAD	What should you do?		Continue driving at the same speed and sound your horn
USERS			- • •

4322 CARS6.19	If you are following a car driven by an elderly driver you should:		Stay close behind and drive carefully Flash your lights and overtake
VULNERABLE ROAD		✓	Be aware that the driver's reactions may not be as fast as yours
USERS			Expect the driver to drive badly
MARK 1 ANSWER			

4323 CARS6.20

Which sign tells you that pedestrians may be walking in the road as there is no pavement?

VULNERABLE ROAD USERS

MARK 1 ANSWER







4324 CARS6.21

VULNERABLE ROAD USERS

MARK 1 ANSWER

Which sign means there maybe elderly pedestrians likely to cross the road?









If you see a pedestrian carrying a		Elderly
white stick, this shows that the		Deaf
person is:		Disabled
	\checkmark	Blind
You are driving towards a		Wave to the person to wait
pedestrian (zebra) crossing.		Wave to the person to cross
		Continue on your way
wheelchair. You should:	✓	Be prepared to stop
What action should you take when		Tap the horn in case they are hard of hearing
elderly people are crossing the	✓	Be patient and allow them to cross in their own time
road?		Rev the engine to let them know that you are waiting
		Wave them across so they know that you have seen them
	1	
•	v	Just before you turn left
overtake a cyclist:		On a dual carriageway On a one-way street
		Just before you turn right
If you are driving behind a cyclist		Go around the cyclist on the junction
and you wish to turn left just		Pull alongside the cyclist and stay level until after the junction
ahead. You should:	\checkmark	Hold back until the cyclist has passed the junction
		Overtake the cyclist before the junction
You are coming up to a roundabout		Signal the cyclist to move across
and a cyclist is signaling to turn		Give a horn warning
right. What should you do:		Overtake on the right
	✓	Give the cyclist plenty of room
You are driving behind three		Straight ahead
cyclists. They approach a		Right
roundabout in the left-hand lane.	✓	Any direction
In which direction should you		
In which direction should you expect the cyclists to go?		Left
	<pre>person is: You are driving towards a pedestrian (zebra) crossing. Waiting to cross is a person in a wheelchair. You should: What action should you take when elderly people are crossing the road? You should NEVER attempt to overtake a cyclist: If you are driving behind a cyclist and you wish to turn left just ahead. You should: You are coming up to a roundabout and a cyclist is signaling to turn right. What should you do: You are driving behind three cyclists. They approach a</pre>	white stick, this shows that the person is: You are driving towards a pedestrian (zebra) crossing. Waiting to cross is a person in a wheelchair. You should: What action should you take when elderly people are crossing the road? You should NEVER attempt to overtake a cyclist: If you are driving behind a cyclist and you wish to turn left just ahead. You should: You are coming up to a roundabout and a cyclist is signaling to turn right. What should you do: You are driving behind three cyclists. They approach a

4332 CARS6.31 VULNERABLE ROAD USERS MARK 1 ANSWER	You are approaching a roundabout and see a cyclist signal right. Why is the cyclist keeping to the left?		The cyclist thinks The highway Code does not apply to bicycles The cyclist is going to turn left instead It is quicker route for cyclist The cyclist is slower and more vulnerable
4333 CARS6.32 VULNERABLE ROAD USERS MARK 1 ANSWER	When you are overtaking a cyclist in the road you should leave as much room as you would give to a car. What is the main reason for this?	 ✓	The cyclist might have to make a right turn The cyclist might get off the bike The cyclist might change lanes The cyclist might swerve
4334 CARS6.38 VULNERABLE ROAD USERS MARK 1 ANSWER	Where should you take particular care to look out for motorcyclists and cyclists?	✓ 	On one-way streets At junctions At zebra crossings On dual carriageways
4335 CARS6.39 VULNERABLE ROAD USERS MARK 1 ANSWER	In daylight an approaching motorcyclist is using a dipped headlight. Why?	✓	So that the rider can be seen more easily The rider is inviting you to proceed To improve the rider's vision To stop the battery overcharging
4336 CARS6.42 VULNERABLE ROAD USERS MARK 1 ANSWER	You are driving behind a moped or a small motorcycle. You want to turn left just ahead. You should:	 ✓	Sound your horn as a warning and pull in front of the moped Pull alongside the moped and stay level until just before the junction Overtake the moped before the junction Stay behind until the moped has passed the junction
4337 CARS6.44 VULNERABLE ROAD USERS MARK 3 ANSWERS	At road junctions which THREE of the following are most vulnerable?	✓ ✓ ✓	Motorcyclists Cyclists Lorry drivers Car drivers Pedestrians
4338 CARS6.45 VULNERABLE ROAD USERS MARK 1 ANSWER	When emerging from a side road into a queue of traffic which road users can be difficult to see?	✓ 	Motorcycles Cars Milk floats Tractors

4339	You want to turn right from a main		Stop and set the handbrake
CARS6.46	road into a side road. Just before		Select first gear
	you turn you should:	\checkmark	Check for traffic overtaking on your right
VULNERABLE ROAD USERS			Cancel your right-turn signal
USENS			
MARK 1 ANSWER			
4340	You are driving and ahead of you	✓	Slow moving
CARS6.48	there is a vehicle with a flashing		A school crossing patrol
	amber beacon. This means it is:		A doctor's car
VULNERABLE ROAD USERS			Broken down
MARK 1 ANSWER			
4341	An injured motorcyclist is lying		Remove the leather jacket
CARS6.50	unconscious in the road. You		Move the person off the road
5,	should:		Remove the safety helmet
VULNERABLE ROAD USERS		\checkmark	Seek medical assistance
MARK 1 ANSWER			
4342	You are driving in town. There is a		The bus may remain stationany
4342 CARS6.51	You are driving in town. There is a bus at the bus stop on the other		The bus may remain stationary The bus may move off suddenly
CANSO.SI	side of the road. Why should you		The bus may have broken down
VULNERABLE ROAD	be careful?	\checkmark	Pedestrians may come from behind the bus
USERS MARK 1 ANSWER			
WARK I ANSWER			
4343	How should you overtake horse		Use your horn just once to warn them
CARS6.52	riders?		Speed is not important but allow plenty of room
VULNERABLE ROAD			Drive along their side and overtake as soon as possible
USERS		~	Drive slowly and leave plenty of room
MARK 1 ANSWER			
4344	You notice horse riders ahead of		Signal right
CARS6.53	you. What should you do FIRST?	\checkmark	Be prepared to slow down
			Accelerate around them
VULNERABLE ROAD USERS			Pull out to the middle of the road
MARK 1 ANSWER	2 A		
4345	You are driving on a narrow	✓	On left-hand bends
CARS6.54	country road. Where would you		On right-hand bends
	find it most difficult to see horses		When uphill
VULNERABLE ROAD USERS	and riders ahead of you?		When downhill
MARK 1 ANSWER			

4246	A house video is in the left hand		Cashaad
4346 CARS6.55	A horse rider is in the left-hand lane approaching a roundabout.		Go ahead Turn left
CAN30.33	The driver behind should expect		Turn right
VULNERABLE ROAD	the rider to:	\checkmark	Go in any direction
USERS			
MARK 1 ANSWER			
4347	You are approaching a roundabout.		Sound your horn as a warning
CARS6.56	There are horses just ahead of you.	\checkmark	Give them plenty of room
	You should:		Accelerate past as quickly as possible
VULNERABLE ROAD			Treat them like any other vehicle
USERS		\checkmark	Be prepared to stop
MARK 2 ANSWERS			
4348	You see a group of horse riders as		Cut in front of them
CARS6.57	you approach a roundabout. They		Keep close of them
	are signalling to go right but		Proceed as normal
VULNERABLE ROAD	keeping well to the left. You	\checkmark	Stay well back
USERS	should:		· · ·
MARK 1 ANSWER			
4349	What is the MOST common cause		Mechanical failure
CARS6.58	of road accidents?	\checkmark	Driver error
			Road conditions
VULNERABLE ROAD			Weather conditions
MARK 1 ANSWER			
4350	Which age group is most likely to		46 to 55-year-old
CARS6.60	be involved in traffic accidents?		55-year-olds and over
			36 to 45-year-old
VULNERABLE ROAD		\checkmark	18 to 25-year-old
USERS			,
MARK 1 ANSWER			
4351	You are following a learner driver	✓	Be patient as you expect them to make mistakes
CARS6.61	who stalls at a junction. What		Immediately steer around them and drive on
	should you do?		Start to rev your engine if they take too long to restart
VULNERABLE ROAD USERS			Drive up close behind and flash your headlights
MARK 1 ANSWER			
4352	You are waiting to emerge left		The large vehicle can easily hide vehicles from the left
4332 CARS7.4	from a minor road. A large vehicle		The large vehicle is difficult to steer in a straight line
0, 110, 14	is approaching from the right. You		The large vehicle can turn suddenly
OTHER TYPE OF VEHICLES	have time to turn, but you should	\checkmark	The large vehicle can easily hide an overtaking vehicle
	wait. Why?		
MARK 1 ANSWER			

4353 CARS7.5 OTHER TYPE OF VEHICLES MARK 1 ANSWER	You are driving behind a large articulated vehicle (trailer). It is going to turn left into a narrow road. What action should you take?	Overtake quickly before the lorry moves out Pass on the left as the vehicle moves out ✓ Be prepared to stop behind it Move out and overtake on the offside
4354 CARS7.6 OTHER TYPE OF VEHICLES MARK 1 ANSWER	You are driving behind a long vehicle. It approaches a crossroads and signals left, but moves out to the right. You should:	Overtake as it starts to slow down ✓ Stay well back and give it room Assume the signal is wrong and it is really turning right Get closer in order to pass it quickly
4355 CARS7.7 OTHER TYPE OF VEHICLES MARK 1 ANSWER	You are driving behind a long vehicle approaching a crossroad. The driver signals right but moves close to the left-hand kerb. What should you do?	Overtake on the right-hand side ✓ Wait behind the long vehicle Report the driver to the police Warn the driver of the wrong signal
4356 CARS7.8 OTHER TYPE OF VEHICLES MARK 1 ANSWER	You are approaching a small roundabout. The long vehicle in front is signaling left but is positioned over to the right. You should:	Follow the same course as the lorryOvertake on the leftSound your horn✓Keep well back
4357 CARS7.9 OTHER TYPE OF VEHICLES MARK 1 ANSWER	You keep well back while waiting to overtake a large lorry. Another car fills the gap. You should:	Start to overtake ✓ Drop back further Flash your headlights Sound your horn
4358 CARS7.10 OTHER TYPE OF VEHICLES MARK 1 ANSWER	Before overtaking a large vehicle or lorry you should keep well back. Why is this?	 To offer other drivers a safe gap if they want to overtake you ✓ To get the best view of the road ahead To leave a gap in case it stops and rolls back To give acceleration space to overtake quickly on blind bends

4359	You wish to overtake a long, slow	Stay behind until the driver waves you past
CARS7.11 moving vehicle or lorry on a busy	Flash your headlights for the oncoming traffic to give way	
	road with oncoming traffic. You	Follow it closely and keep moving out to see the road ahead
OTHER TYPE OF /EHICLES	should:	✓ Keep well back until you can see that it is clear
MARK 1 ANSWER		
4360	You are driving downhill. There is a	Pull over on the right behind the parked car
CARS7.12	car parked on the other side of the	✓ Slow down and give way
	road partly blocking the road.	Speed up and get past quickly
OTHER TYPE OF VEHICLES	Large, slow lorries are coming towards you. You should:	Keep going because you have the right of way
MARK 1 ANSWER		
4361 CARS7.13	When about to overtake a long vehicle or lorry you should:	Flash your lights and wait for the driver to signal when it is safe
		✓ Stay well back from the lorry to obtain a better view
OTHER TYPE OF VEHICLES		Drive close to the lorry in order to pass more quickly
MARK 1 ANSWER		Sound the horn to warn the driver that you are there
4362 CARS7.15	You are traveling behind a bus that suddenly pulls up at a bus stop.	 ✓ Be ready to give way to the bus Pull in closely behind the bus
CAR57.15	What should you do?	 ✓ Watch carefully for pedestrians
OTHER TYPE OF	What should you do:	Accelerate past the bus sounding your horn
VEHICLES		Accelerate past the bas sounding your norm
MARK 2 ANSWERS		
4363	You are driving in a city. Ahead of	 Be prepared to give way if the bus suddenly moves off
CARS7.16	you a bus is at a bus stop. Which	Continue at the same speed but sound your horn as warning
	TWO of the following should you	✓ Watch carefully for the sudden appearance of pedestrians
OTHER TYPE OF VEHICLES	do?	Pass the bus as quickly as you possibly can
MARK 2 ANSWERS		
4364	When you approach a bus that is	Signal left and wave the bus on
CARS7.17	about to move off from a bus stop	 ✓ Allow it to pull away, if it is safe to do so
	you should:	Flash your headlights as you approach
OTHER TYPE OF /EHICLES		Get past before it moves
MARK 1 ANSWER		
4365	What is the effect of not keeping to	When stationary vehicles are too close in a queue
CARS7.19	the two second rule 'tailgating'	When a vehicle is with its back doors open
OTHER TYPE OF	when driving on a dry and good road surface?	When a vehicle delivering goods has its tailgate down
	I Udu Sulidce!	 When a driver is following another vehicle too closely
VEHICLES		

4366	You are following a large lorry on a	\checkmark	Drop back until you can see better
CARS7.20	wet road. Spray makes it difficult to		Speed up and overtake quickly
	see. You should:		Keep close to the lorry away from the spray
OTHER TYPE OF /EHICLES			Put your headlights on full beam
MARK 1 ANSWER			
4367	You are driving on a dual-		Your sidelights
CARS7.21	carriageway with surface spray.	✓	Your dipped headlights
OTHER TYPE OF	You should use:		Your rear fog lights
VEHICLES			Your hazard flashers
4368	What are TWO main reasons why		It damages the engine
CARS8.1	coasting downhill is dangerous or	✓	You have less braking and steering control
VEHICLE	wrong?		It puts more wear and tear on the tyres
HANDLING		✓	The vehicle will pick up speed
MARK 2 ANSWERS			Fuel consumption will be higher
4369	Why is coasting wrong or		The engine will run faster
CARS8.3	dangerous?		It will make the engine stall
VEHICLE			It will cause the car to skid
HANDLING		✓	There is no engine braking
MARK 1 ANSWER			
4370	Hills can affect the performance of	✓	The engine will work harder
CARS8.4	your vehicle. Which TWO apply		The steering will feel heavier
VEHICLE	when driving up steep hills?	✓	You will slow down sooner
HANDLING			Higher gears will pull better
MARK 2 ANSWERS			Overtaking will be easier
4371	You are approaching a bend at a		After changing gears
CARS8.5	high speed. You should begin to	✓	Before the bend
VEHICLE	brake.		After the bend
HANDLING			On the bend
MARK 1 ANSWER			
	You are following a vehicle at a safe		Stay close to the other vehicle until it moves on
	distance on a wet and slippery		Try to overtake safely as soon as you can
		/	
4372 CARS8.6 VEHICLE	road. Another driver overtakes you and pulls into the gap you have	\checkmark	Drop back to regain a safe distance Flash your headlights as a warning

4373	In which THREE of these situations	\checkmark	When the vehicle in front is to turn right
CARS8.8	may you overtake another vehicle		When a slower vehicle is in the right-hand lane of a dual
	on the inside, or the left?		carriageway
/EHICLE		\checkmark	When you are in a one-way street
HANDLING			In slow-moving traffic queues when traffic in the right-hand
MARK 3 ANSWERS		•	lane is moving more slowly
4374	Which THREE of the following will		The street lighting
CARS8.9	affect your stopping distance?	\checkmark	The weather
			The time of day
VEHICLE HANDLING		\checkmark	The tyres on your vehicle
IANDEING		\checkmark	How fast you are going
MARK 3 ANSWERS			
4375	You are in a very heavy downpour.	\checkmark	Doubled
CARS8.10	Your overall stopping distance is		No different
	likely to be:		Up to ten times greater
/EHICLE			Halved
MARK 1 ANSWER			
4376	You have to make a journey in		Keep two seconds behind other vehicles
CARS8.15	foggy conditions. You should:		Never use demisters and windscreens wipers.
		\checkmark	Leave plenty of time for your journey
VEHICLE HANDLING			Follow closely other vehicle's tail lights
MARK 1 ANSWER			
4377	You are following other vehicles in		Keep together with the faster vehicles
CARS8.22	fog with your lights on. How else		Use your main beam instead of dipped headlights
/EHICLE	can you reduce the chances of		Keep close to the vehicle in front
HANDLING	being involved in an accident?	~	Reduce your speed and increase the gap
MARK 1 ANSWER			
4378	Why should you always reduce		Because the engine's colder
CARS8.23	your speed when driving in fog?		Because you could be dazzled by other people's fog lights
			Because the brakes do not work as well
VEHICLE HANDLING		\checkmark	Because it is more difficult to see events ahead
MARK 1 ANSWER			
4379	You are driving in fog. Why should		In case its brake lights dazzle you
CARS8.24	you keep well back from the		In case its fog lights dazzle you
	vehicle in front?	\checkmark	In case it stops suddenly
VEHICLE HANDLING			In case it changes direction suddenly
MARK 1 ANSWER			

4380	Using rear fog lights in clear		Be useful when towing a trailer
CARS8.25	daylight or tunnels will:		Make following drivers keep back
VEHICLE		\checkmark	Dazzle others drivers
HANDLING			Give extra protection
MARK 1 ANSWER			
4381 CARS8.30	Which TWO of the following are correct? When overtaking at night		Wait until a bend so that you can see the oncoming headlights
	you should:		Put headlights on full beam
VEHICLE HANDLING		\checkmark	Beware of the bends in the road ahead
			Sound your horn twice before moving out
MARK 2 ANSWERS		✓	Be careful because you can see less
4382	You are overtaking a car at night.		Your rear fog lights are switched on
CARS8.31	You must be sure that:		You have switched your lights to full beam before overtaking
			You flash your headlamps before overtaking
VEHICLE		\checkmark	You do not dazzle other road users
HANDLING			
MARK 1 ANSWER			
4383	At night you are dazzled by		Put your hand over your eyes
CARS8.32	headlights of vehicles coming	\checkmark	Slow down or stop
	towards you. You should:		Switch on your main beam headlights
VEHICLE HANDLING			Pull down your sun visor
MARK 1 ANSWER			
4384	You are dazzled by headlights of		Slow down or stop
4384 CARS8.33	You are dazzled by headlights of oncoming vehicles when driving at	-	Flash your lights
CAN50.55	night. What should you do?		Drive faster past the oncoming car
VEHICLE			Brake hard
HANDLING			
MARK 1 ANSWER			
4385	You are on a narrow road at night.		Signal right and sound your horn
CARS8.34	A slower-moving vehicle ahead has		Flash your headlights before overtaking
	been signalling right for some time.	. <u></u>	Overtake on the left
VEHICLE HANDLING	What should you do?	✓	Wait for the signal to be cancelled before overtaking
MARK 1 ANSWER			
4386	Which TWO are correct? The	✓	To pull into if the car behind wants to overtake
CARS8.35	passing places on a narrow single-		To turn the car around in if you are lost
	track road are:		For stopping and checking your route
VEHICLE		\checkmark	To pull into if an oncoming vehicle wants to proceed
HANDLING			For taking a rest from driving
MARK 2 ANSWERS			<u> </u>

4387	You see a vehicle coming towards		Put on your hazard warning lights
CARS8.36	you on a narrow single-track road.		Do an emergency stop
	You should:	\checkmark	Stop at a passing place
VEHICLE HANDLING			Reverse back to the main road
III III DEIIIG			
MARK 1 ANSWER			
4388	As soon as you join a dual		Position your vehicle in the centre lane
CARS9.1	carriageway you should normally:		Readjust your mirrors
•			Try to overtake
DUAL CARRIAGEWAY RULES		✓	Keep in the left lane
MARK 1 ANSWER			
4389	When joining a dual carriageway		Come to a stop before joining the dual carriageway
CARS9.2	you must always:		Stop at the end of the acceleration lane
DUAL			Use the hard shoulder
CARRIAGEWAY		✓	Give way to traffic already on the dual carriageway
MARK 1 ANSWER			
4390	A fundamental rule when driving		Try to keep above 50 kph to prevent congestion
CARS9.3	on a dual carriageway is:	\checkmark	Keep to the left lane unless overtaking
			Overtake on the side that is clearest
DUAL CARRIAGEWAY RULES			Use the lane that has least traffic
MARK 1 ANSWER			
4391	You are driving on a dual		There is a police speed check up ahead
CARS9.4	carriageway and the car ahead		The other car is going to change lanes
DUAL	shows its hazard lights for a short	\checkmark	Traffic ahead is slowing or stopping suddenly
CARRIAGEWAY	time. This tells you that:		The driver wants you to overtake
MARK 1 ANSWER			
4392	You are driving on a dual	\checkmark	Switch on your hazard lights
CARS9.5	carriageway. You have to slow		Flash your headlights
D.L.A.	down quickly due to a hazard. You		Sound your horn
DUAL CARRIAGEWAY RULES	should:		Switch on your headlights
MARK 1 ANSWER			
4202			Constructed
4393 CADSO C	Which vehicles are normally fitted		Coastguard
CARS9.6	with amber flashing beacons on	\checkmark	Maintenance vehicles
DUAL	the roof?		Blood transfusion team
CARRIAGEWAY RULES		✓	Breakdown recovery vehicles Doctor's car
MARK 2 ANSWERS			

4394	What should you use the hard	✓	Stopping in an emergency
CARS9.7	shoulder of a multi-lane-		Joining the dual-carriageway
	carriageway for?	-	Stopping when you are tired
DUAL CARRIAGEWAY			Leaving the dual-carriageway
RULES			
MARK 1 ANSWER			
4395	After a breakdown you need to		Wait on the hard shoulder until someone flashes their
CARS9.8	, rejoin the main carriageway of a		headlights at you
	multi-lane-carriageway from the		Move out onto the carriageway using your hazard lights
DUAL CARRIAGEWAY	hard shoulder. You should:	✓	Gain speed on the hard shoulder before moving out onto the
RULES			carriageway
MARK 1 ANSWER			Move out onto the carriageway then build up your speed
4396	The minimum safe time gap to		Three seconds
CARS9.9	keep between you and the vehicle		One second
DUAL	in front in good conditions is at least:		Four seconds
CARRIAGEWAY		•	Two seconds
RULES			
MARK 1 ANSWER			
4397	You are intending to loove the		In any land
4397 CARS9.10	You are intending to leave the multi-lane-carriageway at the next		In any lane In the left-hand lane
CAN55.10	exit. Before you reach the exit you		On the hard shoulder
DUAL	should normally position your		In the middle lane
CARRIAGEWAY RULES	vehicle:		
MARK 1 ANSWER			
4398	You are driving on a multi-lane-		Make a U-turn at the next gap in the central reservation
CARS9.11	carriageway. By mistake, you go	\checkmark	Carry on to the next exit
	past the exit that you wanted to		Carefully reverse in the left-hand lane
DUAL CARRIAGEWAY	take. You should:		Carefully reverse on the hard shoulder
RULES			
MARK 1 ANSWER			
4399	You may drive over a footpath:		If no pedestrians are near
CARS10.1			When the pavement is very wide
RULES OF THE			To overtake slow-moving traffic
ROAD		•	To gain lawful access into a property
MARK 1 ANSWER			
4400	What is the national speed limit		100kph
CARS10.3	outside built up areas unless		60kph
	otherwise indicated for cars and		80kph
RULES OF THE	motorcycles?	-	50 kph
ROAD			
MARK 1 ANSWER			

4401 CARS10.4 RULES OF THE ROAD MARK 1 ANSWER 4402 CARS10.7 RULES OF THE ROAD MARK 3 ANSWERS	What is the national speed limit unless otherwise indicated on dual carriageways for cars and motorcycles? You are driving along a street with parked vehicles on the left-hand side. For which THREE reasons should you keep your speed down?		50kph 70kph 80kph 100kph Children may run out from between the vehicles Drivers' doors may open Vehicles may be pulling out You may set off car alarms So that oncoming traffic can see you more clearly
4403 CARS10.8 RULES OF THE ROAD MARK 1 ANSWER	You meet an obstruction on your side of the road. You should:	✓ 	Accelerate to get past first Give way to oncoming traffic Wave oncoming vehicles through Drive on; it is your right of way
4404 CARS10.9 RULES OF THE ROAD MARK 1 ANSWER	There is a tractor ahead of you. You wish to overtake but you are NOT sure if it is safe to do so. You should:	 ✓	Speed through but flash your lights to oncoming traffic Sound your horn to the slow vehicle to pull over Follow another overtaking vehicle through Not overtake if you are in doubt
4405 CARS10.10 RULES OF THE ROAD MARK 3 ANSWERS	Which three of the following are most likely to take an unusual course at roundabouts?	✓ ✓ ✓	Bread vans Horse riders Delivery vans Long vehicles Cyclists Estate cars
4406 CARS10.11 RULES OF THE ROAD MARK 1 ANSWER	You are leaving your vehicle parked on a road. When may you leave the engine running?	 ✓	When in a 40 kph zone If the battery is flat If you will be parked for less than five minutes Not on any occasion

4407	In which Five places must you NOT		On the slope of a hill	
CARS10.12	park or wait?	\checkmark	On the brow of a hill	
		\checkmark	In front of someone else's drive-way/garage	
RULES OF THE ROAD		\checkmark	Opposite a traffic island	
NOAD		\checkmark	On a dual carriageway	
MARK 5 ANSWERS		\checkmark	At a bus stop	

4408 CARS10.13 RULES OF THE ROAD MARK 1 ANSWER 4409 CARS10.14 RULES OF THE ROAD MARK 1 ANSWER	What is the nearest you may park your vehicle to a junction? You are finding it difficult to find a parking place in a busy town. You can see there is space on the zigzag lines of a zebra crossing. Can you park there?	 ✓ 5 meters (16 feet) 15 meters (49 feet) 12 meters (39 feet) 10 meters (32 feet) Yes if you don't block people from crossing Yes in order to drop off a passenger No unless you stay with your car ✓ No not under any circumstances
4410 CARS10.15 RULES OF THE ROAD MARK 2 ANSWERS	In which TWO places must you NOT park?	 ✓ At a bus stop In a one-way street In a side road ✓ Near a school entrance Near a police station
4411 CARS10.17 RULES OF THE ROAD MARK 1 ANSWER	You are looking for somewhere to park your vehicle. The area is full EXCEPT for spaces marked 'disabled use'. You can:	Use these spaces disabled or not Park if you stay with your vehicle Use these spaces when elsewhere is full ✓ Not park there unless permitted
4412 CARS10.18 RULES OF THE ROAD MARK 1 ANSWER	You are driving at night with full- beam headlights on. A vehicle is overtaking you. You should dip your lights:	Only if the other driver dips his headlightsBefore the vehicles starts to pass youSome time after the vehicles has passed you✓As soon as the vehicle passes you
4413 CARS10.19 RULES OF THE ROAD MARK 2 ANSWERS	You are driving on a two-lane carriageway. For which TWO of the following would you use the right- hand lane?	 ✓ Overtaking Mending punctures Constant high speed driving Driving at the minimum allowed speed ✓ Turning right Normal driving

4414 CARS10.20 You are entering an area of roadworks. There is a temporary speed limit displayed. You must:

RULES OF THE ROAD



	\checkmark	Not exceed the speed limit
		Obey the limit except for overnight
		Accept the speed limit as advisable
		Obey the limit only during rush hour
-		

4415	You are approaching a busy	✓	Continue in that lane
CARS10.21	junction. There are several lanes		Use clear arm signals to cut across
	with road markings. At the last		Stop until the area has cleared
RULES OF THE ROAD	moment you realise that you are in		Force your way across
NOAD	the wrong lane. You should:		
MARK 1 ANSWER			
4416	Where may you overtake on a one-		Only on the right-hand side
CARS10.22	way street?		Overtaking is not allowed
			Only on the left-hand side
RULES OF THE ROAD		\checkmark	Either on the right or the left
MARK 1 ANSWER			
4417	You are going along a single-track		Drive into a passing place on your right
4417 CARS10.23	road with passing places only on		Switch on your hazard warning lights
0, ((010.25	the right. The driver behind wishes	\checkmark	Wait opposite a passing place on your right
RULES OF THE	to overtake. You should:		Speed up to get away from the following driver
ROAD			
MARK 1 ANSWER			
4418	You are on a road that is only wide		Wait opposite a passing place on your left
CARS10.24	enough for one vehicle. There is a		Pull into a passing place if your vehicle is wider
	car coming towards you. Which		Force the other driver to reverse
RULES OF THE	TWO of these would be correct?	\checkmark	Wait opposite a passing place on your right
ROAD		\checkmark	Pull into a passing place on your left
MARK 2 ANSWERS			Pull into a passing place on your right
4419	Signals are normally given by	\checkmark	Brake lights
CARS10.25	direction indicators and:		Interior lights
RULES OF THE			Fog lights
ROAD			Side lights
MARK 1 ANSWER			
4420 CARS10.26	When going straight ahead at a	√	Indicate left just after you pass the exit before the one you will
CAN310.20	roundabout you should:		take Indicate left when approaching the roundabout
RULES OF THE			Indicate right when approaching the roundabout
ROAD			Not indicate at any time
MARK 1 ANSWER			
4421	Which vehicle might have to use a		Estate car
CARS10.27	different course than normal at		Van
RULES OF THE	roundabouts?		Sports car
ROAD		✓	Long vehicle
MARK 1 ANSWER			

4422 CARS10.28 RULES OF THE ROAD MARK 1 ANSWER	You are going straight ahead at a roundabout. How should you signal?	Signal right on the approach and then left to leave the roundabout Signal left on the approach to the roundabout and keep the signal on until you leave Signal left as you leave the roundabouts ✓ Signal left just after you pass the exit before the one you will take
4423 CARS10.29 RULES OF THE ROAD MARK 1 ANSWER	At a crossroads there are no signs or road markings. Two vehicles approach. Which has priority?	 ✓ Neither vehicle Vehicles approaching from the right The vehicle on the widest road The fastest vehicle
4424 CARS10.30 RULES OF THE ROAD MARK 1 ANSWER	Who has priority at an unmarked crossroads?	The driver on the wider road✓No oneThe driver who is going fasterThe driver of the larger vehicle
4425 CARS10.31 RULES OF THE ROAD MARK 1 ANSWER	You are intending to turn right at a junction. An oncoming driver is also turning right. It will normally be safer to:	 Keep the other vehicle to your RIGHT and turn behind it (offside to offside) Hold back, wait for the other driver to turn first Carry on and turn at the next junction instead Keep the other vehicle to your LEFT and turn in front of it (nearside to nearside)
4426 CARS10.32 RULES OF THE ROAD MARK 1 ANSWER	The dual carriageway you are turning right onto has a narrow central reservation. You should:	Emerge slightly to show your intentions ✓ Wait until the road is clear in both directions Stop in the first lane so that other vehicles give way Proceed to central reservation and wait
4427 CARS10.33 RULES OF THE ROAD MARK 1 ANSWER	While driving you intend to turn left into a minor road. On the approach you should:	Swing out wide just before turning Keep in the middle of the road Keep just left of the middle of the road ✓ Keep well to the left of the road

4428 CARS10.34 RULES OF THE ROAD MARK 1 ANSWER	You may only enter a box junction when:	You need to turn left The traffic lights show green ✓ Your exit road is clear There are less than two vehicles in front of you
4429 CARS10.35 RULES OF THE ROAD MARK 1 ANSWER	Someone is waiting to cross at a zebra crossing. They are standing on the pavement. You should normally:	Ignore them as they are still on the pavement Stop before you reach the zigzag lines and let them cross ✓ Stop, let them cross and wait patiently Go on quickly before they step onto the crossing
4430 CARS10.36 RULES OF THE ROAD MARK 1 ANSWER	You are on a busy main road and find that you are in a wrong direction. What should you do?	 Make a 'three point' turn in the main road Make a U-turn in the main road Turn into a side road on the road on the right and reverse into the main road. ✓ Turn round in a side road
4431 CARS10.39 RULES OF THE ROAD MARK 1 ANSWER	You are parked in a busy high street. What is the safest way to turn your vehicle around to go the opposite way?	 ✓ Find a quiet side road to turn round in Do a U-turn Get someone to stop the traffic Drive into a side road and reverse into the main road
4432 CARS10.42 RULES OF THE ROAD MARK 2 ANSWERS	Why is it important for you to maintain road position.	 So that you are on the correct side of the road before and after turning left or right at junctions and when approaching roundabouts ✓ So that you are always in the correct lane on a multi-lane road. Staying in the lane of your choice as long as you are driving within the speed limit. So that nobody can overtake you if they are speeding.
4433 CARS10.43 RULES OF THE ROAD MARK 1 ANSWER	What lights should you use and why, when going through a tunnel?	No lights are necessary as tunnels have their own lighting.✓Dipped-beam to help you see and also be clearly seen by others.Hazard warning lights so nobody drives too near.Main-beam to see clearly where you are going.

4434 CARS10.44 RULES OF THE ROAD MARK 2 ANSWERS	When can you overtake in a tunnel?	✓ ✓ ✓	On the outside lane if the vehicle in front of you on the inner lane is not going fast enough. On the inside lane if the vehicle in front of me on the outside lane is not going fast enough. Never under normal circumstances as overtaking in tunnels is prohibited. If a broken down vehicle or other static hazard is obstructing the lane you are driving in, after having checked and signaled correctly
4435 CARS10.45 RULES OF THE ROAD MARK 1 ANSWER	What are the maximum national speed limits for cars and motorcycles in built-up areas and elsewhere?	✓ 	40kph and 70kph 50kph and 80kph 30kph and 60kph 45kph and 100kph
4436 CARS11.1 ROAD AND TRAFFIC SIGNS MARK 1 ANSWER	You MUST obey signs giving orders. These signs are mostly in:	 	Blue rectangles Red triangles Green rectangles Red circles
4437 CARS11.25 ROAD AND TRAFFIC SIGNS MARK 1 ANSWER	At a mini-roundabout you should:	<u> </u>	Give way to traffic from the right Stop even when clear Give way to traffic from the other way Give way to traffic from the left
4438 CARS11.27 ROAD AND TRAFFIC SIGNS MARK 1 ANSWER	What does a circular traffic sign with a blue background do?	 ✓	Give motorway information Give directions to a car park Give warning of a motorway ahead Give an instruction
4440 CARS11.29 ROAD AND TRAFFIC SIGNS MARK 1 ANSWER	What does a sign with a brown background show?	✓ 	Tourist directions Minor routes Motorway routes Primary roads

4441 CARS11.30 ROAD AND TRAFFIC SIGNS MARK 1 ANSWER	What are triangular signs for?	 ✓ To give warnings To give directions To give order To give information
4442 CARS11.34 ROAD AND TRAFFIC SIGNS MARK 4 ANSWERS	Which FOUR of these would be indicated by a triangular road sign?	Ahead only ✓ Children crossing ✓ T-junction ✓ Road narrows ✓ Tunnel ahead Minimum speed
4443 CARS11.55 ROAD AND TRAFFIC SIGNS MARK 1 ANSWER	You are approaching a red traffic light. The signal will change from red to:	 ✓ Red and amber then green Green and amber then green Amber then green Green then amber
4444 CARS11.56 ROAD AND TRAFFIC SIGNS MARK 1 ANSWER	A red traffic light means:	Proceed with caution Stop if you are able to brake safely ✓ You must stop and wait behind the stop line You should stop unless turning left
4445 CARS11.57 ROAD AND TRAFFIC SIGNS MARK 1 ANSWER	At traffic lights amber on its own means:	Go if no pedestrians are crossingGo if the way is clearPrepare to go✓Prepare to stop at the stop line
4446 CARS11.58 ROAD AND TRAFFIC SIGNS MARK 1 ANSWER	A red traffic light means:	 ✓ You must stop behind the white stop line You must slow down and prepare to stop if traffic has started to cross You may turn left if it is safe to do so You may drive straight on if there is no other traffic

4447	You are approaching traffic lights.		The lights are about to change to red
CARS11.59	Red and amber are showing. This		There is a fault with the lights - take care
	means:	\checkmark	Wait for the green light before you pass the lights
			Pass the lights if the road is clear
TRAFFIC SIGNS			
MARK 1 ANSWER			
4448	You are at a junction controlled by		When you intend to turn right
CARS11.60	traffic lights. When should you NOT	\checkmark	When your intended route from the junction is blocked
	proceed at green?		When you think the lights may be about to change
ROAD AND TRAFFIC SIGNS			When pedestrians are waiting to cross
MARK 1 ANSWER			
4449	What do these zigzag lines at	✓	No parking at any time
CARS11.61	pedestrian crossings mean?		Sounding of horns is not allowed
			Slow down to 20kph
ROAD AND TRAFFIC SIGNS			Parking allowed only for a short time
MARK 1 ANSWER			
4450	You are to turn right in busy traffic.		Position over the centre line at an angle
CARS11.66	How would you confirm your	\checkmark	Give an arm signal as well as an indicator signal
	intention safely?		Flash your headlamp
ROAD AND TRAFFIC SIGNS			Sound the horn
MARK 1 ANSWER			
4451	You want to turn right at a junction		Keep well over to the right
CARS11.67	but you think that your indicators		Stay in the left-hand lane
	cannot be seen clearly. What		Get out and check if your indicators can be seen
ROAD AND FRAFFIC SIGNS	should you do?	✓	Give an arm signal as well as an indicator signal
MARK 1 ANSWER			
			To sucid downers to the indicator value
4453	Why should you make sure that		To avoid damage to the indicator relav
	Why should you make sure that you have cancelled your indicators	✓	To avoid damage to the indicator relay To avoid misleading other road users
4453		✓	
4453	you have cancelled your indicators	✓ 	To avoid misleading other road users

4454	You are waiting at a T-junction. A		Move out slowly
CARS11.70	vehicle is coming from the right	\checkmark	Wait until the vehicle starts to turn in
	with the left signalflashing. What		Pull out before the vehicle reaches the junction
ROAD AND TRAFFIC SIGNS	should you do?		Move out and accelerate hard
MARK 1 ANSWER			
4455	What is the maximum speed limit		60kph
CARS11.73	in a built up area unless indicated		40kph
ROAD AND	otherwise?	\checkmark	50kph
ROAD AND TRAFFIC SIGNS			30 kph
MARK 1 ANSWER			
4456	To supervise a learner driver you	✓	Have held a full licence for at least 5 years
CARS12.1	must:		Hold an advanced driving certificate
DOCUMENTS			Be an approved driving instructor
DOCUMENTS			Be at least 23
MARK 1 ANSWER			
4457	For which THREE of these must you	✓	When you are taxing your vehicle
CARS12.2	show your motor insurance	\checkmark	When a police officer asks you for it
DOCUMENTS	certificate?		When having a VRT inspection
MARK 3 ANSWERS		<u> </u>	When buying or selling a vehicle
4458	Before driving anyone else's motor		The owner has left the insurance documents in the vehicle
CARS12.3	vehicle you should make sure that:		Your own vehicle has insurance cover
	-	✓	The vehicle is also insured for your use
DOCUMENTS MARK 1 ANSWER			The vehicle owner has third party insurance cover
4459	What is the legal minimum		Personal injury cover
CARS12.4	insurance cover you must have to		Fully comprehensive
DOCUMENTS	drive on public roads?		Third party fire and theft
MARK 1 ANSWER		•	Third party only
	Which THREE of the following do	✓	Proper insurance cover
1160	you need before you can drive	-	A vehicle handbook
			Breakdown cover
	, legally?		DIEdkuuwii cuvei
CARS12.7		✓	A valid road tax disc displayed on your vehicle
4460 CARS12.7 DOCUMENTS MARK 3 ANSWERS		✓ ✓	

4461	Which TWO pieces of information	$\frac{\checkmark}{\checkmark}$	Make of the vehicle
CARS12.8	are found on a vehicle registration document?	•	Registered owner
DOCUMENTS	document:		Type of insurance cover Date of the VRT
			Service history details
MARK 2 ANSWERS			
4462	What is the maximum number of		4 points a year over a 3 year period.
CARS12.9	penalty points that will	\checkmark	12 points at any time during a 3 year period.
CANSIZ.5	automatically disqualify a driver		18 points over a two year period.
DOCUMENTS	who holds a probationary driving		10 points during any one year period.
MARK 1 ANSWER	licence?		15 points over a five 5 year period.
WARK I ANSWER			
4463	Apart from complying with any		Simply re-sit and pass the test of skills and behaviour.
CARS12.10	punishment according to law what		Re-apply as for a new driver after expiry of disqualification
	will a disqualified driver have to do		period and must re-sit and pass the theory test
DOCUMENTS	to obtain a driving licence?		Pay any outstanding fines submit a new licence application
MARK 1 ANSWER	-	\checkmark	after expiry of disqualification period and re-sit and pass both
			the theory and practical tests
			Wait for any disqualification period to pass and apply for a
			duplicate driving licence.
4464	Who is responsible for ensuring		Nobody in particular.
CARS12.11	that a vehicle is fully road worthy		Your mechanic.
0, ((012.11	when driven on a public road?		The VRT tester.
DOCUMENTS		\checkmark	You the driver.
MARK 1 ANSWER			
4465	At the scene of an accident you	\checkmark	Not put yourself at risk
CARS13.1	, should:		Leave vehicle engines switched on
			Pull everybody out of their vehicles
ACCIDENTS			Go to those casualties who are screaming
MARK 1 ANSWER			
4466	You are the first to arrive at the	\checkmark	Warn other traffic
CARS13.2	scene of an accident. Which FOUR	\checkmark	Call the emergency services
	of these should you do?	\checkmark	Move uninjured people away from the vehicle(s)
ACCIDENTS		\checkmark	Switch off the vehicle engine(s)
MARK 4 ANSWERS			Leave as soon as another motorist arrives
			Offer casualties something to drink
4467	You are the first person to arrive at	. <u> </u>	Move the people who are injured clear of their vehicles
CARS13.3	an accident where people are badly		Try and get people who are injured to drink something
ACCIDENTS	injured. Which THREE should you	√	Get people who are not injured clear of the scene
ACCIDENTS	do?	<u>√</u>	Make sure that someone telephones for an ambulance
MARK 3 ANSWERS		✓	Switch on your own hazard warning lights

4468 CARS13.4 ACCIDENTS MARK 1 ANSWER 4469 CARS13.5 ACCIDENTS MARK 3 ANSWERS	You arrive at the scene of a motorcycle accident. The rider is injured. When should the helmet be removed? You arrive at a serious motorcycle accident. The motorcyclist is unconscious and bleeding. Your main priorities should be to:	 ✓ Only when it is essential Always unless they are in shock Only when the motorcyclist asks Always straight away ✓ Check the casualty's breathing ✓ Check the casualty's breathing ✓ Try to stop any bleeding Sweep up any loose debris Take the numbers of the vehicles involved ✓ Check that the airway is clear Make a list of witnesses
4470 CARS13.6 ACCIDENTS MARK 1 ANSWER	You arrive at an accident. A motorcyclist is unconscious. Your FIRST priority is the casualty's	 ✓ Breathing Bruising Broken bones Bleeding
4471 CARS13.7 ACCIDENTS MARK 3 ANSWERS	At an accident a casualty is unconscious. Which THREE of the following should you check urgently?	Broken bones ✓ Airway Shock ✓ Circulation ✓ Breathing
4472 CARS13.8 ACCIDENTS MARK 3 ANSWERS	In first aid what does ABC stand for?	 ✓ Circulation ✓ Airway Bleeding Alert ✓ Breathing Conscious
4473 CARS13.9 ACCIDENTS MARK 3 ANSWERS	At an accident someone is unconscious. Your main priorities should be to:	 ✓ Make sure they are breathing ✓ Check that the airway is clear ✓ Stop any heavy bleeding Count the number of vehicles involved Take the names of witnesses Sweep up the broken glass
4474 CARS13.11 ACCIDENTS MARK 2 ANSWERS	There has been an accident. The driver is suffering from shock. You should:	 ✓ Not leave the driver alone ✓ Reassure the driver Ask who caused the accident Offer the driver a cigarette Give the driver a drink

4475 CARS13.12 ACCIDENTS MARK 3 ANSWERS	You are at the scene of an accident. Someone is suffering from shock. You should:		Reassure them constantlyLoosen any tight clothingKeep them warmOffer them a warm drinkOffer them a cigarette
4476 CARS13.13 ACCIDENTS MARK 1 ANSWER	You arrive at the scene of a motorcycle accident. No other vehicle is involved. The rider is unconscious lying in the middle of the road. The first thing you should do is:	✓ 	Give the rider reassurance Warn other traffic Clear the road of debris Move the rider out of the road
4477 CARS13.14 ACCIDENTS MARK 1 ANSWER	At an accident a small child is not breathing. When giving a mouth to mouth you should breathe	✓ 	Rapidly Gently Heavily Sharply
4478 CARS13.15 ACCIDENTS MARK 3 ANSWERS	To start mouth to mouth on a casualty you should:	✓ ✓ ✓	Pinch the nostrils togetherTilt their head backPut their arms across their chestClear the airwayTilt their head forward
4479 CARS13.16 ACCIDENTS MARK 2 ANSWERS	You arrive at the scene of an accident and a casualty is suffering from severe burns. You should:	✓ ✓	Remove anything sticking to burns Reassure casualties constantly Lay the casualty down Douse the burn thoroughly with cold water
4480 CARS13.17 ACCIDENTS MARK 1 ANSWER	You arrive at an accident where someone is suffering from severe burns. You should:		Remove anything stuck to the burns Burst any blisters Apply lotions to the injury Douse the burns with cold water
4481 CARS13.18 ACCIDENTS MARK 2 ANSWERS	You arrive at the scene of an accident. A pedestrian has a severe bleeding wound on the leg although it is not broken. What should you do?	✓ ✓ 	Fetch them a warm drink Raise the leg to lessen bleeding Apply firm pressure to the wound to stop bleeding Keep both legs flat on the ground Dab the wound to stop bleeding

4482	You arrive at a scene of an		Get them a drink
CARS13.19	accident. A passenger is bleeding		Dab the wound
	badly from an arm wound. What		Apply pressure over the wound and keep the arm down
ACCIDENTS	should you do?	\checkmark	Apply pressure over the wound and raise the arm
MARK 1 ANSWER			
4483	At an accident a casualty is		Bystanders will help you to
CARS13.20	unconscious but still breathing. You		Bystanders advise you to
	should only move the person if :	✓	There is further danger to the casualty
ACCIDENTS			An ambulance is on its way
MARK 1 ANSWER			
4484	At an accident you suspect that a		Offer them a cigarette
CARS13.21	casualty has back injuries. The area	\checkmark	Not move them at all
	is safe. You should:		Raise their legs
ACCIDENTS			Offer them a drink
MARK 1 ANSWER			
4485	The police may ask you to produce	✓	Driving licence
CARS13.25	which three of these documents	\checkmark	Vehicle registration document (log book)
	following an accident?		Road tax disc
ACCIDENTS			VRT test certificate
MARK 3 ANSWERS		✓	Insurance certificate
4486	On the dual carriageway the hard		To check a road atlas
CARS13.28	shoulder should be used	\checkmark	When an emergency arises
0, 110 10 10			For a short rest when tired
ACCIDENTS			To answer a mobile phone
MARK 1 ANSWER			
4487	Overloading your vehicle can	~	Handling
4487 CARS14.1	seriously affect the :	$\overline{\checkmark}$	Handling Steering
<i></i>			Journey time
VEHICLE LOADING			Battery life
MARK 2 ANSWERS			Gearbox
4488	Who is responsible for making sure	✓	The driver of the vehicle
CARS14.2	that a vehicle is not overloaded?		The owner of the vehicle
VEHICLE LOADING			The person who loaded the vehicle
			The owner of the items being carried
MARK 1 ANSWER			

4489 CARS10.2 RULES OF THE ROAD MARK 1 ANSWER	What is the meaning of this sign?	No entry to vehicular trafficNo waiting on the carriageway✓✓National speed limit appliesLocal speed limit applies
4490 CARS10.5 RULES OF THE ROAD MARK 1 ANSWER	You see this sign ahead of you. It means:	The minimum speed limit ahead is 30 kph You are leaving the 30 kph speed limit area Start to slow down to 30 kph after passing it ✓ Do not exceed 30 kph after passing it
4491 CARS10.6 RULES OF THE ROAD MARK 1 ANSWER	What does a speed limit sign like this mean?	 The speed shown allows for various road and weather conditions The speed shown is the advised maximum It is safe to drive at the speed shown ✓ You must not exceed the speed shown
4492 CARS10.16 RULES OF THE ROAD MARK 1 ANSWER	What is the meaning of this sign?	School crossing patrol ✓ Waiting restrictions National speed limit No entry
4493 CARS11.2 ROAD AND TRAFFIC SIGNS MARK 1 ANSWER	Traffic signs giving orders are generally which shape?	

Which type of sign tells you NOT to do something?


ROAD AND TRAFFIC SIGNS

MARK 1 ANSWER









4495 CARS11.4

What does this sign mean?





MARK 1 ANSWER



\checkmark	Maximum speed limit with traffic calming measures
	Only 20 cars allowed at any one time
	Parking area for 20 cars only
	Minimum speed limit with traffic calming measures

4496 CARS11.5

Which sign means no motor vehicles are allowed?

ROAD AND TRAFFIC SIGNS







Which of these signs means no motor vehicles?

ROAD AND TRAFFIC SIGNS







4498 CARS11.7 ROAD AND TRAFFIC SIGNS MARK 1 ANSWER	What does this sign mean?	Minimum speed limit 30kphNo vehicles over 30 tonnesNew speed limit 20 kph✓End of 20kph zone
4499 CARS11.8 ROAD AND TRAFFIC SIGNS MARK 1 ANSWER	What does this sign mean?	 ✓ No motor vehicles Cars and motorcycles only Clearway (no stopping) No overtaking
4500 CARS11.9 ROAD AND TRAFFIC SIGNS MARK 1 ANSWER	What does this sign mean?	No through roadNo road markingsNo parking✓No entry
4501 CARS11.10 ROAD AND TRAFFIC SIGNS MARK 1 ANSWER	What does this sign mean?	No traffic from the rightRoad on the right closedBend on the right✓No right turn


4502 Which sign means 'no entry'? CARS11.11

ROAD AND TRAFFIC SIGNS









4503 CARS11.12	What does this sign mean?	Two-way traffic No motor vehicles
		You have priority
ROAD AND TRAFFIC SIGNS		✓ No overtaking
MARK 1 ANSWER		
4504	What does this sign mean?	Form two lanes
CARS11.13		Give way to oncoming traffic
		✓ Do not overtake
ROAD AND TRAFFIC SIGNS		Keep in one lane
MARK 1 ANSWER		
4505	What does this sign mean?	✓ Waiting restrictions apply
CARS11.14		Clearway (no stopping)
		National speed limit applies
ROAD AND TRAFFIC SIGNS	\sim	Waiting permitted
MARK 1 ANSWER		

Which sign means 'no stopping'?

ROAD AND TRAFFIC SIGNS









4507	What does this sign mean?	Roundabout
CARS11.16		No entry
		✓ No stopping
ROAD AND TRAFFIC SIGNS	\sim	Crossroads
MARK 1 ANSWER		
4508	You see this sign ahead. It means:	National speed limit applies
CARS11.17		No entry
		✓ No stopping
		Waiting restrictions apply
TRAFFIC SIGNS		
MARK 1 ANSWER		
4509	What does this traffic sign mean?	No overtaking allowed
CARS11.18		One-way traffic only
-		Two way traffic
		 ✓ Give priority to oncoming traffic
TRAFFIC SIGNS		
MARK 1 ANSWER		

What is the meaning of this traffic sign?

ROAD AND TRAFFIC SIGNS

MARK 1 ANSWER



	Bus lane ahead
	Give priority to vehicles coming towards you
\checkmark	You have priority over vehicles coming towards you
	End of two-way road

4511 CARS11.20

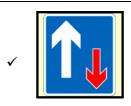
Which sign means 'traffic has priority over oncoming vehicles'?

ROAD AND TRAFFIC SIGNS

MARK 1 ANSWER









4512	What MUST you do when you see	
CARS11.21	this sign?	

ROAD AND TRAFFIC SIGNS

MARK 1 ANSWER




	Stop ONLY if a red light is showing
	Stop ONLY if children are waiting to cross
	Stop ONLY if traffic is approaching
\checkmark	Stop even if the road is clear

4513 CARS11.22

ROAD AND TRAFFIC SIGNS

MARK 1 ANSWER



Two-way traffic ahead

- You are entering a one-way street No overtaking
- ✓ You have priority over vehicles from the opposite direction




What shape is a STOP sign at a 4514 junction? CARS11.23

ROAD AND TRAFFIC SIGNS

MARK 1 ANSWER

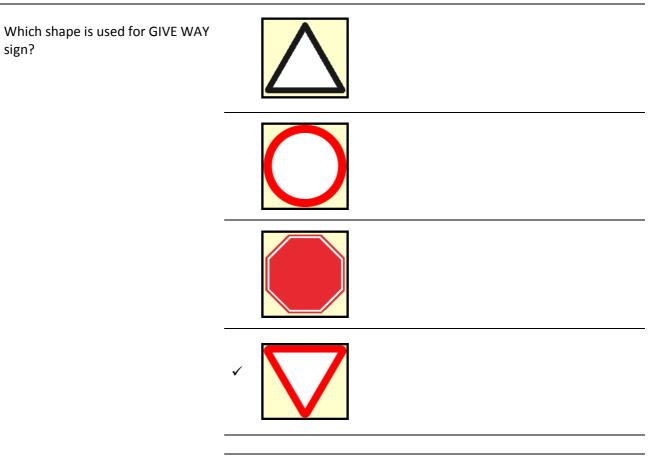




4515 CARS11.24

sign?

ROAD AND TRAFFIC SIGNS



What does this sign mean?

What does this sign means?

ROAD AND TRAFFIC SIGNS

MARK 1 ANSWER

4517



Give way to oncoming vehicles Turn off at the next available junction

Approaching traffic passes you on both sides

✓ Pass either side to get to the same destination

CARS11.31		\checkmark	T-junction	
			No through road	
ROAD AND TRAFFIC SIGNS			Turn left ahead	
MARK 1 ANSWER				
4518	What does this sign mean?	\checkmark	Crossroads	
4518 CARS11.32	What does this sign mean?	✓	Crossroads Ahead only	
CARS11.32	What does this sign mean?	<u>✓</u>		
CARS11.32	What does this sign mean?	✓ 	Ahead only	
CARS11.32	What does this sign mean?	✓ 	Ahead only Level crossing without gate	
CARS11.32	What does this sign mean?	✓ 	Ahead only Level crossing without gate	
CARS11.32 ROAD AND TRAFFIC SIGNS	What does this sign mean?	✓ 	Ahead only Level crossing without gate	

Give way

4519	What does this sign mean?		Ring road
CARS11.33	▲ · · · · · · · · · · · · · · · · · · ·		Mini-roundabout
			No vehicles
ROAD AND TRAFFIC SIGNS	C 1	\checkmark	Roundabout
INALLIC SIGNS	~~		
MARK 1 ANSWER			

4520 CARS11.35

ROAD AND

Which sign means that pedestrians may be walking together along the road?



TRAFFIC SIGNS







Which of these signs warn you of a pedestrian crossing?

ROAD AND TRAFFIC SIGNS

MARK 1 ANSWER









4522 CARS11.37

ROAD AND TRAFFIC SIGNS

MARK 1 ANSWER

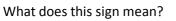


What does this sign mean?

	No footpath ahead
	School crossing ahead
\checkmark	Pedestrian crossing ahead
	Pedestrians only ahead

4523 CARS11.38

ROAD AND TRAFFIC SIGNS





	School crossing patrol
	Pedestrian zone - no vehicles
	No pedestrians allowed
\checkmark	Pedestrian crossing ahead

Which of these signs means there is a double bend ahead?

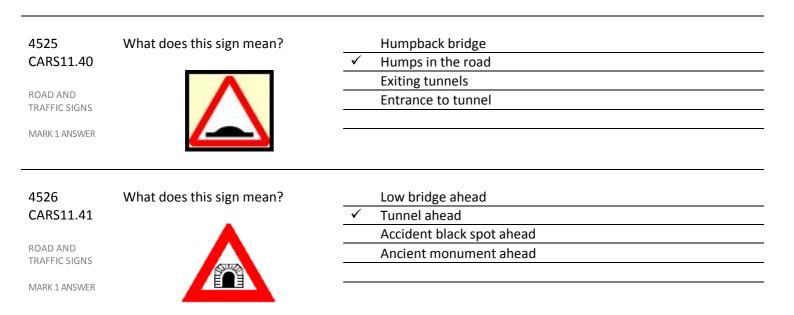


ROAD AND TRAFFIC SIGNS









Which of these signs means the end of a dual carriageway?

ROAD AND TRAFFIC SIGNS









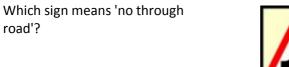
4528 CARS11.43 ROAD AND TRAFFIC SIGNS MARK 1 ANSWER	What does this sign mean?	 ✓ End of dual carriageway End of narrow bridge Road narrows Tall bridge
4529 CARS11.44 ROAD AND TRAFFIC SIGNS MARK 1 ANSWER	What does this sign mean?	Two-way traffic ahead across a one-way streetMotorway contra flow system ahead✓Two-way traffic straight aheadTraffic approaching you has priority
4530 CARS11.45 ROAD AND TRAFFIC SIGNS MARK 1 ANSWER	What does this traffic sign mean?	Slippery road ahead Service area ahead ✓ Danger ahead Tyres liable to punctures ahead

4531 CARS11.46 ROAD AND TRAFFIC SIGNS MARK 1 ANSWER	You are about to overtake when you see this sign. You should:	Switch your headlights on before overtakingMove to the right to get a better viewOvertake the other driver as quickly as possible✓Hold back until you can see clearly ahead
4532 CARS11.47 ROAD AND TRAFFIC SIGNS MARK 1 ANSWER	What does this sign mean?	Steep hill upwards✓Steep hill downwardsUneven roadAdverse camber
4533 CARS11.48 ROAD AND TRAFFIC SIGNS MARK 1 ANSWER	What does this sign mean?	 ✓ Quayside or river bank Road liable to flooding Slippery road Steep hill downwards
4534 CARS11.49 ROAD AND TRAFFIC SIGNS MARK 1 ANSWER	What does this sign mean?	Turn left for ferry terminal✓No through road on the leftNo entry for traffic turning leftTurn left for parking area
4535 CARS11.50 ROAD AND TRAFFIC SIGNS MARK 1 ANSWER	What does this sign mean?	Toilet ahead Telephone box ahead T-junction ✓ No through road


road'?

ROAD AND TRAFFIC SIGNS

MARK 1 ANSWER







4537 CARS11.52

Which of the following signs informs you that you are coming to a No Through Road?

ROAD AND TRAFFIC SIGNS

MARK 1 ANSWER







4538 CARS11.53 What does this sign mean?

ROAD AND TRAFFIC SIGNS



	The right-hand lane ahead is narrow
	Right hand lane for turning right
	Right-hand lane for buses only
\checkmark	The right-hand lane ahead is closed

4539 CARS11.54 ROAD AND TRAFFIC SIGNS MARK 1 ANSWER	You see this traffic light ahead. Which light(s) will come on next?	✓ 	Red aloneGreen aloneGreen and amber togetherRed and amber together
4540 CARS11.62 ROAD AND TRAFFIC SIGNS MARK 1 ANSWER	This marking appears on the road just before a	✓ 	No through road sign Give way sign Stop sign No entry sign
4541 CARS11.63 ROAD AND TRAFFIC SIGNS MARK 1 ANSWER	You see this line across the road at the entrance to a roundabout. What does it mean?	✓ 	Give way to traffic from the right Stop at the line You have right of way Traffic from the left has right of way
4542 CARS11.64 ROAD AND TRAFFIC SIGNS MARK 1 ANSWER	The driver of the car in front is giving this signal. What does it mean?	 ✓	The driver wishes to overtake The driver intends to turn right The driver is slowing down The drivers intends to turn left
4543 CARS11.65 ROAD AND TRAFFIC SIGNS MARK 1 ANSWER	The driver of this car is giving an arm signal. What is he about to do?	 ✓ — 	Let pedestrians cross Turn to the left Go straight ahead Turn to the right

Which of these signs means that the national speed limit applies?

ROAD AND TRAFFIC SIGNS

MARK 1 ANSWER









Which of the following describe these road markings?	✓	 Hatched traffic stream separator warning lines that may be used for overtaking as long as no traffic is coming from the opposite direction Central reservation and can be used for overtaking if no traffic is coming from the opposite direction. Hatching bordered by continuous solid white lines intended to separate two opposing streams of traffic which lines must not be crossed or entered into except in an emergency or when directed to do so by the police
The white arrow in the diagram means that you should not plan to :	 ✓ 	Turn left Turn right Overtake Slow down
	these road markings?	these road markings? ✓ The white arrow in the diagram

4548 CARS1.17	The road marking in the diagram warns :
ALERTNESS	



	Drivers that it is safe to overtake
	Overtaking drivers there is a bend to the left
\checkmark	Overtaking drivers to move back to the left
	Drivers to use the hard shoulder

4549	You see this sign ahead. You should		Bend sharply to the right
CARS5.1	expect the road to:		Go steeply downhill
		\checkmark	Bend sharply to the left
HAZARD AWARENESS			Steep hill upwards
MARK 1 ANSWER			
4551	Objects or articles hanging from	\checkmark	Distract your attention
CARS1.4	your interior mirror may :		Help your concentration
		\checkmark	Restrict your view
ALERTNESS			Improve your driving
MARK 2 ANSWERS			
4552	When driving you are most likely to	\checkmark	Listen to very loud music
CARS1.5	lose concentration if you :	\checkmark	Use a mobile phone
			Look at the door mirrors
ALERTNESS			Switch on the heated rear window
MARK 2 ANSWERS			
4552	When driving which four are most	\checkmark	Looking at a man
4553 CARS1.6	When driving which four are most likely to cause you to lose	• •	Looking at a map
CARSI.0	concentration	• •	Tuning your car radio Talking into a microphone
ALERTNESS	concentration	· ·	Using a mobile phone
			Using the demisters
MARK 4 ANSWERS			Checking the mirrors
4554	You are driving on a wet road and		Give an arm signal
CARS1.8	you have to stop your vehicle in an	\checkmark	Keep both hands on the wheel
	emergency. You should:		Select reverse gear
ALERTNESS			Apply the handbrake and footbrake together
MARK 1 ANSWER			
	M/biob of the fallowing more service	./	Dutting in a coccette tage / CD
4555 CARS1.11	Which of the following may cause distraction on a long journey?	• 	Putting in a cassette tape/ CD Using a mobile phone
CANJI.II	uistraction on a long journey?	• •	Arguing with a passenger
ALERTNESS		· ~	Loud music
			Pulling up to tune the radio
MARK 4 ANSWERS			Stopping regularly to rest
			Stopping regularity to rest
4556	You want to use a mobile phone	\checkmark	After stopping in a suitable place
CARS1.20	whilst driving the car. You should		If you feel your driving will be unaffected
	only use the phone:		If you are driving on a motorway
ALERTNESS			When driving on a quiet minor roads
MARK 1 ANSWER			- ·

4557	What is the safest way to use a		Direct your call through the operator
CARS1.22	mobile phone in a car?	v	Find a suitable place to stop
ALERTNESS			Drive slowly on a quiet road
			Use hands-free equipment
MARK 1 ANSWER			
4558	You are driving on a clear night.		Fog lights
CARS2.13	There is a steady stream of		Sidelights
	oncoming cars. The national speed	\checkmark	Dipped headlights
ATTITUDE	limit applies. Which lights should		Full beam headlight
MARK 1 ANSWER	you use?		
4559	You are waiting in a traffic queue at	✓	Apply the handbrake only
4339 CARS2.21	night. To avoid dazzling the drivers		Use both the handbrake and footbrake
C/ 11 (0 2 . 2 ±	behind you should:		Switch off your headlights
ATTITUDE			Apply the footbrake only
MARK 1 ANSWER			
4560	You are driving a slow-moving car		Give a left signal when it is safe for vehicles to overtake you
CARS2.27	on a narrow winding road. You should :		Wave following vehicles past you if you think they can overtake quickly
ATTITUDE		\checkmark	Pull in safely when you can to let following vehicles overtake
MARK 1 ANSWER			Keep well out to stop vehicles overtaking dangerously
4561	You are driving a slow-moving car		Stop immediately and wave it on
4301 CARS2.28	on a narrow road. When traffic		Put your hazard warning lights on
6/11/32.20	wishes to overtake you should :		Take no action
ATTITUDE	· · · · · · · · · · · · · · · · · · ·	\checkmark	Pull in safely as soon as you can do so
MARK 1 ANSWER			
4562	You are driving a clow moving cor		Keen left and hold your speed
4562 CARS2.29	You are driving a slow-moving car on a narrow winding road. In order	√	Keep left and hold your speed Pull in safely when you can
J/11J2.2J	to let other vehicles overtake, you		Show a left turn signal
ATTITUDE	should :		Wave to them to pass
MARK 1 ANSWER			
4562	Which of the following are at	./	Matarovelos
4563 CARS2.40	Which of the following are at greatest risk from other road	v	Motorcycles Busy bus drivers
CAN32.40	users?		Learner car drivers
ATTITUDE			Lorry drivers
MARK 1 ANSWER			

4564	Which FOUR of these MUST be in		Tempreture gauge
CARS3.2	good working order for your car to be safe and roadworthy?	$\frac{\checkmark}{\checkmark}$	Indicators
SAFETY AND YOUR	be sale and roadworthy?	•	Brakes
VEHICLE		• 	Exhaust system
MARK 4 ANSWERS			Oil warning light
		• 	Lights
4565	New petrol-engined cars have to		Allow the exhaust system to be recycled
CARS3.3	be fitted with catalytic converters.		Prolong the life of the exhaust system
	The reason for this is to:		Control exhaust noise levels
SAFETY AND YOUR		\checkmark	Reduce harmful exhaust emissions
VEHICLE			
MARK 1 ANSWER			
4566	What can cause heavy or difficult		Over-inflated tyres
CARS3.5	steering?		Badly worn brakes
			Driving on mud
SAFETY AND YOUR VEHICLE		\checkmark	Under-inflated tyres
MARK 1 ANSWER			
4567	Your car is fitted with power	\checkmark	Lighter
CARS3.6	assisted steering. This will make		Noisier
SAFETY AND YOUR	the steering seem:		Quieter
VEHICLE			Heavier
MARK 1 ANSWER			
4569	A police officer orders you to stop		Whoever issued the VRT certificate
4568 CARS3.10	A police officer orders you to stop and finds you have a faulty tyre.		Whoever services the car
CAN55.10	Who is responsible for the tyre?	\checkmark	You the driver
SAFETY AND YOUR			The previous owner
VEHICLE			
MARK 1 ANSWER			
4569	The legal minimum depth of tread		4mm
CARS3.11	for car tyres over three quarters of	\checkmark	1.6mm
	its breadth is:		2.5mm
SAFETY AND YOUR VEHICLE			1mm
MARK 1 ANSWER			
4570	Excessive or uneven wear in one or		Exhaust system
CARS3.12	more tyres can be caused by faults	\checkmark	Suspension
	in the:	\checkmark	Braking system
SAFETY AND YOUR			Gearbox
VEHICLE			
MARK 2 ANSWERS			

4571	There is vibration on your steering		Engine oil level is correct
CARS3.13	wheel as you drive at certain	\checkmark	Wheels are secure
	speeds. You should check that the:		Exhaust is not loose
SAFETY AND YOUR			Doors are closed
VEHICLE		\checkmark	Wheels are balanced
MARK 2 ANSWERS			
4572	Your vehicle pulls to one side when		Use your handbrake at the same time
CARS3.14	braking heavily. You should:	✓	Have the fault checked by a competent mechanic as soon as possible
SAFETY AND YOUR			Pump the pedal when braking and steer in opposite direction
VEHICLE			Change the tyres around
MARK 1 ANSWER			
4573	The main cause of brake pedal fade	✓	The brakes overheating
CAR\$3.15	is:		The brakes out of adjustment
			Oil in the brakes
SAFETY AND YOUR VEHICLE			Air in brake fluid
MARK 1 ANSWER			
4574	Your anti-lock brakes warning light		Check that the handbrake is released
CARS3.16	stays on. You should:		Check the footbrake free play
CAN55.10			Check the brake fluid
SAFETY AND YOUR		√	Have the brakes checked immediately
VEHICLE			
MARK 1 ANSWER			
4575	When may you use hazard lights?		When you are being towed
CARS3.19			To park on double yellows lines
			To park alongside another car
SAFETY AND YOUR VEHICLE		✓	When you have broken down in traffic
MARK 1 ANSWER			
4576	Hazard lights should be used when	✓	Broken down and causing an obstruction
CARS3.20	vehicles are:		Reversing into a side road
			Being towed along a road
SAFETY AND YOUR			Faulty and moving slowly
VEHICLE			
MARK 1 ANSWER			
4577	A properly adjusted head rest will:		Help you to maintain your driving position
CARS3.21	, ,	\checkmark	Help you to avoid neck injury
			Help you to relax
SAFETY AND YOUR VEHICLE			Make you more comfortable
MARK 1 ANSWER			

4578What will reduce the risk of neckA collapsible steering wheelCARS3.22injury resulting from a car collision?Anti-lock brakesAn air-sprung seatAn air-sprung seat
An air-sprung seat
VEHICLE A properly adjusted head restraint
MARK 1 ANSWER
4579 To reduce harming the ✓ Not over-revving in the lower gears
4579To reduce harming the✓Not over-revving in the lower gearsCARS3.24environment you can avoid✓Making sure your tyres are correctly inflated
wasting fuel by: Waking sure your tyres are correctly innated Waking sure your tyres are correctly innated Waking sure your tyres are correctly innated
SAFETY AND YOUR VISUAL S
VEHICLE Driving at higher speeds where possible
MARK 3 ANSWERS
4580 Why do VRT tests include an To make sure diesel and petrol engines emit the same fum
CARS3.25 exhaust emission test? ✓ To help protect the environment against pollution
To discover which fuel supplier is used the most
SAFETY AND YOUR To recover the cost of expensive garage equipment
MARK 1 ANSWER
4581 You are testing the suspension of Steering wheel not located centrally
CARS3.32 your car. You notice that your Tyres under-inflated
vehicle keeps bouncing when youWorn tyresSAFETY AND YOURpress down on the front wing.✓Vorn shock absorbersVorn shock absorbers
VEHICLE visit does this mean?
MARK 1 ANSWER
4582 Which THREE of the following are ✓ A fitted empty roof rack
CARS3.34 most likely to increase fuel Using different brands of fuel
consumption? ✓ Under-inflated tyres
SAFETY AND YOUR Using the wrong grade of fuel
✓ Carrying unnecessary weight
MARK 3 ANSWERS
4583 The filler cap on your diesel fuel Cause diesel to spill and make roads slippery for others roads
CARS3.35 tank is loose. This will: users
✓ Waste fuel and money
SAFETY AND YOUR Increase the level of exhaust emissions
Improve your vehicle's fuel consumption
MARK 2 ANSWERS
4584 Care should be taken when Clear
CARS3.37 refueling with diesel because Odourless
when spilt it is: Sticky
SAFETY AND YOUR VEHICLE Slippery
MARK 1 ANSWER

4585	If you cannot see clearly behind		Look in the nearside mirror
CARS3.39	when reversing what should you		Open the door and look behind
	do?		Open your window to look behind
SAFETY AND YOUR VEHICLE		\checkmark	Ask someone to guide you
MARK 1 ANSWER			
4500			
4586 CARS3.41	A properly serviced car will give:		You a refund on your road tax
CAR55.41		<u> </u>	Lower insurance premiums Cleaner exhaust emissions
SAFETY AND YOUR		• •	Better fuel economy
VEHICLE			Better ruer economy
MARK 2 ANSWERS			
4587	When a roof rack is not in use it		It will affect your braking
CARS3.42	should be removed. Why?		It is illegal
0, 1100112			It will affect the suspension
SAFETY AND YOUR		~	It will waste fuel
VEHICLE			
MARK 1 ANSWER			
4588	A roof rack that is fitted to your car		Make your car go faster
CARS3.43	will:		Improve the road handling
			Reduce fuel consumption
SAFETY AND YOUR VEHICLE		\checkmark	Increase fuel consumption
MARK 1 ANSWER			
4500	-	/	
4589 CARS3.44	To reduce the volume of cars on the roads you could:	• 	Walk or cycle on short journeys Share a car when possible
CAN35.44		• 	Use public transport more often
SAFETY AND YOUR		•	Use a car with a smaller engine
VEHICLE			Travel by car at all times
MARK 3 ANSWERS			
4590	For which TWO of these should you	✓	When your vehicle has broken down and is causing an
CARS3.48	use hazard-warning lights?		obstruction
SAFETY AND YOUR			When warning oncoming traffic that you intend to stop
VEHICLE			When your direction indicators are not working
MARK 2 ANSWERS			When you are double parked on a two-way road
		✓	When slowing down to warn other drivers behind of a hazard ahead
4591	If daytime visibility is poor but not		Rear fog lights
CARS3.49	seriously reduced you should		Front fog lights
SAFETY AND YOUR	switch on:	✓	Dipped headlights
VEHICLE			Headlights and fog lights
MARK 1 ANSWER			

4592 CARS4.1 SAFETY MARGINS MARK 1 ANSWER	If your car is fitted with anti-lock brakes and you need to stop in an emergency. You should:	 Apply the handbrake to reduce the stopping distance Press the brake pedal rapidly and firmly until you have stopped Keep pushing and releasing the foot brake quickly to prever skidding Brake normally and avoid turning the steering wheel
4593 CARS4.2 SAFETY MARGINS MARK 1 ANSWER	Anti-lock brakes reduce the chances of a skid occurring particularly when:	Driving on good road surfacesBreaking during normal driving✓Breaking in an emergencyDriving down steep hills
4594 CARS4.3 SAFETY MARGINS MARK 1 ANSWER	Vehicles fitted with an anti-lock brake system:	 Are not fitted with a handbrake ✓ Can be steered while you are braking Accelerate much faster Are impossible to skid
4595 CARS4.4 SAFETY MARGINS MARK 2 ANSWERS	Anti-lock brakes may not work as effectively as you expect if the road surface is:	✓ Loose Good Dry ✓ Wet
4596 CARS4.12 SAFETY MARGINS MARK 1 ANSWER	What is the MOSTcommon reason a car skids?	Pedestrians ✓ Driver error Other vehicles Worn tyres
4597 CARS4.13 SAFETY MARGINS MARK 1 ANSWER	When braking hard in a straight line most of the weight of the vehicle will shift onto the:	 ✓ Front wheels Right wheels Left wheels Rear wheels
4598 CARS4.15 SAFETY MARGINS MARK 1 ANSWER	You have driven your car through a flood. What is the first thing you should do?	Switch on your windscreen wipersStop and dry the brakesStop and check the tyres✓Test your brakes

4599 CARS4.17 SAFETY MARGINS MARK 1 ANSWER 4600 CARS4.18 SAFETY MARGINS MARK 1 ANSWER	You are turning left on a slippery road. The back of your vehicle slides to the right. You should: Your vehicle does not have anti- lock brakes. If you are braking on a wet road and your vehicle begins to skid. What is the FIRST thing you should do?		Brake firmly and steer to the left Steer carefully to the left Brake firmly and not turn the steering wheel Steer carefully to the right Gently use the accelerator Push harder on the brake pedal Quickly pull up the handbrake Release the footbrake fully
4601 CARS4.19 SAFETY MARGINS MARK 1 ANSWER	Clutch Coasting will :	✓ 	Use more fuel Make steering easier Reduce the driver's control Improve the driver's control
4602 CARS4.23 SAFETY MARGINS MARK 1 ANSWER	You are about to go down a steep hill. To control the speed of your car you should:	 ✓	Select a low gear and avoid using the brakes Select a high gear and use the brakes firmly Select a high gear and use the brakes carefully Select a low gear and use the brakes carefully
4603 CARS4.24 SAFETY MARGINS MARK 1 ANSWER	You are on a long downhill slope. What should you do to help control the speed of your car?	 ✓	Apply the parking brake gently Grip the handbrake firmly Select neutral Select a lower gear
4604 CARS4.26 SAFETY MARGINS MARK 2 ANSWERS	You wish to park facing DOWNHILL. Which TWO of the following should you do?	✓ ✓	Turn the steering wheel towards the kerb Turn the steering wheel away from the kerb Park with two wheels on the kerb Park close to the bumper of another car Put the handbrake on firmly
4605 CARS4.31 SAFETY MARGINS MARK 1 ANSWER	When should you use front and rear fog lights?		 When it is raining and just in case the roads are slippery. When the road is unlit by street lamps or they are not working. When going through tunnels. During any time of the day or night to make sure that other road users see me. When visibility is considerably reduced because of fog.

4606	A correct secting position will		Past your hand on the gear lever
CARS5.25	A correct seating position will enable you to:	\checkmark	Rest your hand on the gear lever Have a suitable grip on the steering wheel
CAN55.25			Talk to all your passengers
HAZARD		\checkmark	Have good visibility through the windows
AWARENESS		\checkmark	Comfortably reach the pedals
MARK 3 ANSWERS			Rest your head against the head restraint
4607	You want to reverse into a side		Carry on assuming it is clear
CARS6.6	road. You are not sure that the	\checkmark	Get out and check
	area behind your car is clear. What		Check the mirrors only
VULNERABLE ROAD USERS	should you do?		Look through the rear window only
MARK 1 ANSWER			
4600			
4608	You are about to reverse into a side		Reverse before the pedestrian starts to cross
CARS6.7	road and a pedestrian wishes to cross behind you. You should:	✓	Give way to the pedestrian
VULNERABLE ROAD			Wave to the pedestrian to cross Wave to the pedestrian to stop
USERS			wave to the pedestrian to stop
MARK 1 ANSWER			
4609	Who is especially in danger of not		Cyclists
CARS6.8	being seen as you reverse your car?		Car drivers
	C <i>i i</i>		Motorcyclists
VULNERABLE ROAD USERS		\checkmark	Children
MARK 1 ANSWER			
4640			
4610 CARS6.9	You intend to turn right into a side		Emerging from the side road
CAR30.9	road. Just before turning you should check for motorcyclists who		Following you closely Overtaking on your left
VULNERABLE ROAD	may be:	<u> </u>	Overtaking on your right
USERS			
MARK 1 ANSWER			
4611	In which three places would		Where the kerb is raised
CARS6.12	parking cause an obstruction to	\checkmark	At or near a bus stop
	other road users?	\checkmark	Where the kerb has been lowered for wheelchairs
VULNERABLE ROAD		\checkmark	Near the brow of a hill
USERS			In a lay-by
MARK 3 ANSWERS			
4612	You are following a motorcyclist on		Stop and wave them across the road
CARS6.25	an uneven and bumpy road. You		Speed up to get past them quickly
	should:		Expect them to wait for you to pass
VULNERABLE ROAD USERS		✓	Be careful they may misjudge your speed
MARK 1 ANSWER			
WINTER THREE			

4613 CARS6.26	You are following a motorcyclist on an uneven road. You should:		Allow the same room as normal because motorcyclists are not affected by road surfaces
			Overtake immediately
VULNERABLE ROAD USERS		\checkmark	Allow extra room in case they swerve to avoid pot-holes
MARK 1 ANSWER			Allow less room to ensure that you can be seen in their mirrors
4614	Which TWO should you allow extra		Road-sweeping vehicles
CARS6.33	room when overtaking?	\checkmark	Motorcycles
VULNERABLE ROAD			Tractors
USERS		•	Bicycles
MARK 2 ANSWERS			
4615	Why should you allow extra room		The rider may be traveling faster than normal
CARS6.34	when overtaking a motorcyclist on	\checkmark	The rider may be blown across in front of you
	a windy day?		The rider may stop suddenly
VULNERABLE ROAD USERS			The rider may turn off suddenly to get out of the wind
MARK 1 ANSWER			
4616	Which type of vehicle is MOST		Bowser
CARS6.35	affected by strong winds?	\checkmark	Motorcycle
			Car
VULNERABLE ROAD USERS			Tractor
MARK 1 ANSWER			
4617	Why should you particularly look		They might not see you turn
CARS6.36	for motorcyclists and cyclists at any		They may slow down to let you turn
	junction?	\checkmark	They are harder to see
VULNERABLE ROAD USERS			They may want to turn into the side road
MARK 1 ANSWER			
4618	You are waiting to come out of a		Motorcycles have right of way
CARS6.37	side road. Why should you watch		Police patrols often use motorcycles
	carefully for motorcycles?	\checkmark	Motorcycles are small and hard to see
VULNERABLE ROAD USERS			Motorcycles are usually faster than cars
MARK 1 ANSWER			
4619	Motorcyclists often look round		Looking around helps them balance as they turn
CARS6.43	over their right shoulder just		Motorcycles do not have mirrors
	before turning right. This is		They need to listen for following traffic
VULNERABLE ROAD USERS	because:	\checkmark	They need to check for traffic in their blind area
MARK 1 ANSWER			

4620 CARS6.47 VULNERABLE ROAD USERS MARK 3 ANSWERS 4621 CARS6.49 VULNERABLE ROAD USERS	Which of the following are hazards that motorcyclists present in queues of traffic? You are driving in slow-moving queues of traffic. Just before changing lane you should:		Passing very close to your car Riding with their headlamp on dipped beam Riding in single file Filtering between the lanes Cutting in just in front of you Change down to first gear Give a 'slowing down' arm signal Sound the horn Look for motorcyclists filtering through the traffic
MARK 1 ANSWER			
4622 CARS6.59 VULNERABLE ROAD USERS MARK 1 ANSWER	You have a collision while your car is moving. What is the first important thing you must do?	 ✓ 	Call your insurance company Call the emergency services Stop at the scene of the accident Stop only if there are injured people
4623 CARS6.62 VULNERABLE ROAD USERS MARK 1 ANSWER	If a friend wants to teach you how to drive a car they must:	✓ 	Be over 25 and have held a full licence for at least 5 years Be over 21 and have had a full license for at least three years. Be over 18 and have fully comprehensive insurance Be over 18 and hold an advanced driver's certificate
4624 CARS6.63 VULNERABLE ROAD USERS MARK 1 ANSWER	Your car hits a pedestrian at 60 kph. The pedestrian will:		Probably survive Certainly survive Probably be killed Certainly be killed
4625 CARS6.64 VULNERABLE ROAD USERS MARK 1 ANSWER	You are dazzled at night by the lights of the vehicle behind you. You should:	✓ 	Set your mirror to anti-dazzle Switch your rear lights on and off Brake sharply to a stop Set your mirror to dazzle the other driver
4626 CARS7.1 OTHER TYPE OF VEHICLES MARK 1 ANSWER	The road is wet and slippery. Why might a motorcyclist steer round drain covers on a bend?		To avoid splashing pedestrians on the pavements To help judge the bend using the drain covers as marker points To avoid puncturing the tyres on the edge of the drain covers To prevent the motorcycle sliding on the metal drain covers

4627 CARS7.2 OTHER TYPE OF VEHICLES MARK 1 ANSWER 4628 CARS7.3 OTHER TYPE OF VEHICLES MARK 1 ANSWER	It is very windy. You are behind a motorcyclist who is overtaking a high vehicle. What should you do? It is very blustery and windy. You are about to overtake a motorcyclist. You should:	✓ 	Keep close to the motorcyclist Keep well back Stay level with the motorcycle Overtake the motorcyclist immediately Keep close as you pass Allow extra room Sound your horn Overtake slowly
4629 CARS8.2 VEHICLE HANDLING MARK 1 ANSWER	You should avoid 'coasting' your car because it could:	 ✓ 	Flatten the battery Increase tyre wear Damage the suspension Reduce steering control
4630 CARS8.7 VEHICLE HANDLING MARK 1 ANSWER	You are driving in the left-hand lane of a dual carriageway. Another car overtakes and pulls in front of you leaving you without enough separation distance. You should:	 ✓ 	Sound your horn Continue as you are Drop back Move to the right-hand lane
4631 CARS8.11 VEHICLE HANDLING MARK 1 ANSWER	Motorcyclists are more at risk to be injured from other road users because they:	✓	Are always faster than other drivers Are more likely to break down than other motorists Are less experienced that other drivers Are more difficult to see than other drivers
4632 CARS8.12 VEHICLE HANDLING MARK 1 ANSWER	To correct a rear-wheel skid you should:	✓ 	Apply your handbrake Steer away from it Steer into it Not steer at all
4633 CARS8.13 VEHICLE HANDLING MARK 1 ANSWER	You are driving in very wet weather. Your vehicle begins to slide. This affect is called:	✓ 	Fading Weaving Aquaplaning Hosing

4634	You have to make a journey in fog.		Top up the radiator with antifreeze
CARS8.14	What are the TWO most important things you should do before you	• 	Check that your lights are working Check the battery
VEHICLE	set out?	<u> </u>	Make sure that the windows are clean
HANDLING			Make sure that you have a warning triangle in the vehicle
MARK 2 ANSWERS			
4635	Front fog lights may be used ONLY	✓	Visibility is seriously reduced
CARS8.16	if:		An audible warning device is used
VEHICLE			They are not as bright as the headlights They are fitted above the bumper
HANDLING			They are fitted above the bumper
MARK 1 ANSWER			
4636	Front fog lights may be used ONLY		During 'lighting up' times only
4030 CARS8.17	if:	\checkmark	When visibility is seriously reduced
			Between dusk and dawn
VEHICLE			If they are not as bright as the headlights
HANDLING			
MARK 1 ANSWER			
4637	Front fog lights may be used ONLY		They were fitted by the vehicle manufacturer
CARS8.18	if:		They are operated with rear fog lights
			Your headlights are not working
VEHICLE HANDLING		\checkmark	Visibility is seriously reduced
MARK 1 ANSWER			
4638	Front fog lights may be used ONLY		Fitted by manufacturer
CARS8.19	if:		You wish to overtake in bad weather
		\checkmark	Visibility is seriously reduced
VEHICLE HANDLING			They prevent headlights glare on a wet road
MARK 1 ANSWER			
4639	Fog lights should be used ONLY		Driving after midnight
CARS8.20	when:	~	Visibility is seriously reduced
VEHICLE			Daylight is fading In very light rain
HANDLING			ווו אבו א ווצווג רמווו
MARK 1 ANSWER			
4640	Using front/rear fog lights in good		Increase your awareness
4040 CARS8.21	visibility will:	\checkmark	Dazzle other drivers
0, 1100.21			Improve your visibility
VEHICLE HANDLING			Flatten the battery
MARK 1 ANSWER			

4641 CARS2.26 UNICCE CARS2.26 UNICCE CARS2.27 UNICE CARS2.27 UNICE CARS2.27 UNICE CARS2.27 UNICE CARS2.27 UNIC	1011		./	Deadle fellowing driver-
on. This may: ✓ Make other drivers think you are braking Give a better view of the road surface Add2. Give a better view of the road surface Add2. CARS8.27 Yeikitz fig lights on when they are not needed? Verkitz Electrical systems could be overloaded Yeikitz The battery could fail Direction indicators may not work properly Verkitz You are driving in thick fog using fog lights. When visibility improves you MUST: Verkitz You are fog lights MUST be: Verkitz Front and rear fog lights MUST be: Verkitz Switched off in night-time fog CARS8.28 Which statement represents being in safe control of your verkicle? Verkitz Switched off in night-time fog CARS8.28 Which statement represents being in safe control of your verkicle? Verkitz Switched off in night-time fog CARS8.28 Which statement represents being in safe control of your verkicle? Verkitz Switched off in night-time gas only Connected to an audible warning signal Verkitz MARET JR6WR Add4 CARS8.29 Verkitz Verkitz MARET JR6WR Add53 Connetado the steering wheel and the other simply hanging out of the window			•	
Vinicize HARQUING MARC2 ANOMES Give a better view of the road ahead Reduce glare from the road surface 4642 CARS8.27 Vinicize HARQUING Vinicize HARQUING Why is it dangerous to leave rear fig lights on when they are not needed? ✓ Following drivers can be dazzled Electrical systems could be overloaded The battery could fail Direction indicators may not work properly Windize fig lights. When visibility improves you MUST: 4643 CARS8.28 Vinicize HARQUING WINCI CARS8.29 VINICIZ HARQUING WINCI CARS8.29 VINICIZ HARQUING WINCI CARS8.29 VINICIZ HARQUING MARC1 ANOVRE You are driving in thick fog using fog lights. When visibility improves you MUST: Increase your speed Keep them on Marci and your speed Visit them off 4644 CARS8.29 VINICIZ HARQUING MARC1 ANOVRE Front and rear fog lights MUST be: Switched off in light-time fog Used outside built up areas only Connected to an audible warning signal Visit them off 4645 CARS8.38 HARGLING MARC1 ANOVRE Which statement represents being in safe control of your vehicle? ✓ Both hands on the steering wheel at all times and only when a change of goar or operation of controls is necessary One hand on the steering wheel and the other being used to hold a mobile phone. 4646 CARS10.37 RUEL OF THE ROAD You may remove your seat belt temporarily when carrying out a manoeuvre that involves: ✓ Reversing Driving slowiy An emergency slop A hill start 4647 ROAD You must not reverse: ✓ For longer than necessary In a built-up area Into a side road For more than a car's length	CAR30.20	,	<u> </u>	
IABULINGS Reduce glare from the road surface AGAGE ACCENTRS Why is it dangerous to leave rear fog lights on when they are not needed? Following drivers can be dazzled Electrical systems could fail Direction indicators may not work properly Marca Accentration Grag lights. When visibility improves you MUST: Brake lights are less clear Marca Accentration Grag lights. When visibility improves you MUST: Switched off in night-time fog CARSS 29 Vinicus Switched off in night-time fog Carses you repeed Carses and the series off in night-time fog Carses and the series of the series	VEHICLE	on. mis may.		
4642 Why is it dangerous to leave rear fog lights on when they are not needed? Following drivers can be dazzled Electrical systems could be overloaded The battery could fail Direction indicators may not work properly Brake lights are less clear 4643 You are driving in thick fog using fog lights. When visibility improves you MUST: Increase your speed Keep them on Maintain your speed 4644 Front and rear fog lights MUST be: Switched off in night-time fog 4645 Front and rear fog lights MUST be: Switched off in night-time fog 4645 CARS8.28 Which statement represents being in safe control of your vehicle? Both hands on the steering wheel and the other simply hanging out of the window to catch the breez and look cool One hand on the steering wheel and the other simply hanging out of the window to catch the breez and look cool One hand on the steering wheel and the other simply hanging out of the window to catch the breez and look cool One hand on the steering wheel and the other simply hanging out of the window to catch the breez and look cool One hand on the steering wheel and the other simply hanging out of the window to catch the breez and look cool One hand on the steering wheel and the other simply hanging out of the window to catch the breez and look cool One hand on the steering wheel and the other simply hanging out of the win	HANDLING			
CARS8.27 Index 1 ASWER fog lights on when they are not needed? Electrical systems could be overloaded The battery could fail VERUE INVOLVED Direction indicators may not work properly 4643 CARS8.28 Vou are driving in thick fog using fog lights. When visibility improves you MUST: Increase your speed Keep them on Switch them off 4644 CARS8.29 VERUE HANDLING Front and rear fog lights MUST be: In safe control of your vehicle? Switched off in night-time fog Used outside built up areas only Connected to an audible warning signal 4645 CARS8.38 VERUE HANDLING Which statement represents being in safe control of your vehicle? Both hands on the steering wheel and the other simply hanging out of the window to catch the breeze and look cool One hand on the steering wheel and the other simply hanging out of the window to catch the breeze and look cool One hand on the steering wheel and the other simply hanging out of the window to catch the breeze and look cool One hand on the steering wheel and the other grasping the gear lever for the most part to facilitate instant gear changing Diriving slowly An emergency stop A hill start 4647 CARS1.0.38 RULES OF THE ROAD You must not reverse: CARS10.38 For longer than necessary In a built-up area Into a side road For more than a car's length 	MARK 2 ANSWERS			
CARS8.27 Index 1 ASWER fog lights on when they are not needed? Electrical systems could be overloaded The battery could fail VERUE INVOLVED Direction indicators may not work properly 4643 CARS8.28 Vou are driving in thick fog using fog lights. When visibility improves you MUST: Increase your speed Keep them on Switch them off 4644 CARS8.29 VERUE HANDLING Front and rear fog lights MUST be: In safe control of your vehicle? Switched off in night-time fog Used outside built up areas only Connected to an audible warning signal 4645 CARS8.38 VERUE HANDLING Which statement represents being in safe control of your vehicle? Both hands on the steering wheel and the other simply hanging out of the window to catch the breeze and look cool One hand on the steering wheel and the other simply hanging out of the window to catch the breeze and look cool One hand on the steering wheel and the other simply hanging out of the window to catch the breeze and look cool One hand on the steering wheel and the other grasping the gear lever for the most part to facilitate instant gear changing Diriving slowly An emergency stop A hill start 4647 CARS1.0.38 RULES OF THE ROAD You must not reverse: CARS10.38 For longer than necessary In a built-up area Into a side road For more than a car's length 				
needed? The battery could fail Direction indicators may not work properly MARE 2 ANSWERS 4643 You are driving in thick fog using fog lights. When visibility improves you MUST: VEHICLE HANDLING Maintain your speed 4644 Front and rear fog lights MUST be: 4644 Front and rear fog lights MUST be: 4644 Switched off in night-time fog 4645 Used outside built up areas only 4646 Connected to an audible warning signal VEHICLE HANDLING Switched off in night-time fog 4645 Switched off i visibility is not seriously reduced 4646 Connected to an audible warning signal VEHICLE HANDLING Switched off in visibility is not seriously reduced 4645 Which statement represents being in safe control of your vehicle? VEHICLE HANDLING Switched off in visibility is not seriously reduced MARELARSWER VEHICLE HANDLING MARELARSWER VEHICLE HANDLING MARELARSWER Connected to no the steering			\checkmark	
Virtue: a Direction indicators may not work properly MARE 2.463WERS Direction indicators may not work properly 4643 You are driving in thick fog using you MUST: Increase your speed Virtue: ANAGELMS You are driving in thick fog using you MUST: Increase your speed Virtue: ANAGELMS You are driving in thick fog using you MUST: Increase your speed Virtue: ANAGELMS You may read registry the statement represents being in safe control of your vehicle? Switched off in night-time fog 4645 Which statement represents being in safe control of your vehicle? Both hands on the steering wheel at all times and only when a change of gear or operating wheel and the other simply hanging out of the window to catch the breeze and look cool MARELARSWER You may remove your seat belt temporarily when carrying uta manoeuvre that involves: ✓ MARELARSWER You may remove your seat belt temporarily when carrying uta manoeuvre that involves: ✓ MARELARSWER You may remove your seat belt temporarily when carrying uta manoeuvre that involves: ✓ MARELARSWER You may remove your seat belt temporarily when carrying uta manoeuvre that involves: ✓ MARELARSWER You may remove your seat belt temporarily when carrying uta manoeuvre that involves: ✓ MARELARSWER You may remove your seat be	CARS8.27			Electrical systems could be overloaded
HAMBLING Direction inducators indy inclusion property 4643 You are driving in thick fog using fog lights. When visibility improves you MUST: Increase your speed Virticite HAMBLING You are driving in thick fog using fog lights. When visibility improves you MUST: Increase your speed 4644 Front and rear fog lights MUST be: Switched off in night-time fog Used outside built up areas only Connected to an audible warning signal 4645 Front and rear fog lights MUST be: Switched off if visibility is not seriously reduced 4645 Front and rear fog lights MUST be: Switched off if visibility is not seriously reduced 4645 Front and rear fog lights MUST be: Switched off if visibility is not seriously reduced 4645 Which statement represents being in safe control of your vehicle? ✓ Virticit HANDLING Sate control of your vehicle? ✓ Virticit HANDLING ✓ Both hands on the steering wheel at all times and only when a change of gear or operation of controls is necessary One hand on the steering wheel and the other simply hanging out of the window to catch the breze and look cool One hand on the steering wheel and the other grasping the gear lever for the most part to facilitate instant gear changing Burst on The RADDUNG MARELIANSWER You may remove your seat belt temporarily when carrying out manoeuve that involves: ✓ <t< td=""><td></td><td>needed?</td><td></td><td>•</td></t<>		needed?		•
AG43 CARS8.28 Fog lights. When visibility improves you MUST: Increase your speed VERCLE HANDUNG Switch them off Maintain your speed ✓ VERCLE HANDUNG Front and rear fog lights MUST be: Switched off in night-time fog Used outside built up areas only VERCLE HANDUNG Front and rear fog lights MUST be: Switched off if night-time fog Used outside built up areas only VERCLE HANDUNG Front and rear fog lights MUST be: Switched off if visibility is not seriously reduced VERCLE HANDUNG Which statement represents being in safe control of your vehicle? ✓ VERCLE HANDUNG Which statement represents being in safe control of your vehicle? ✓ VERCLE HANDUNG Which statement represents being in safe control of your vehicle? ✓ VERCLE HANDUNG Which statement represents being in safe control of your vehicle? ✓ VERCLE HANDUNG You may remove your seat being manoeuvre that involves: ✓ VERCLE ROAD You may remove your seat bein manoeuvre that involves: ✓ RUES OF THE ROAD You must not reverse: ✓ Reversing Driving slowly An emergency stop A hill start AG464 CARS10.38 You must not reverse: ✓ For longer than necessary In a built-up area Into a side road For more than a car's length <td></td> <td></td> <td><u> </u></td> <td></td>			<u> </u>	
CARS8.28 fog lights. When visibility improves you MUST: Keep them on VEHICLE Maintain your speed Switch them off MARK LARSWER Front and rear fog lights MUST be: Switched off in night-time fog CARS8.29 Front and rear fog lights MUST be: Switched off in night-time fog VEHICLE Switched off in night-time fog Used outside built up areas only CARS8.29 VEHICLE Switched off in visibility is not seriously reduced MARK LARSWER Switched off in visibility is not seriously reduced 4645 CARS8.38 Which statement represents being in safe control of your vehicle? Both hands on the steering wheel and the other simply hanging out of the window to catch the breze and look cool MARK LARSWER One hand on the steering wheel and the other being used to hold a mobile phone. One hand on the steering wheel and the other grasping the gear lever for the most part to facilitate instant gear changing 4646 You may remove your seat belt temporarily when carrying out a manoeuvre that involves: Keep them on A hill start MARK LARSWER You must not reverse: You must not reverse: You most not reverse:	MARK 2 ANSWERS		✓	Brake lights are less clear
CARS8.28 fog lights. When visibility improves you MUST: Keep them on VEHICLE Maintain your speed Switch them off MARK LARSWER Front and rear fog lights MUST be: Switched off in night-time fog CARS8.29 Front and rear fog lights MUST be: Switched off in night-time fog CARS8.29 VEHICLE Used outside built up areas only CORNECTED Switched off in visibility is not seriously reduced MARK LARSWER Switched off in visibility is not seriously reduced 4645 CARS8.38 Which statement represents being in safe control of your vehicle? Both hands on the steering wheel at all times and only when a change of gear or operation of controls is necessary One hand on the steering wheel and the other simply hanging out of the window to catch the breeze and look cool One hand on the steering wheel and the other being used to hold a mobile phone. MARK LARSWER You may remove your seat belt temporarily when carrying out a manoeuvre that involves: Reversing Driving slowly An emergency stop A hill start MARK LARSWER You must not reverse: You must not reverse: You side road For longer than necessary In a built-up area Into a side road For more than a car's length 				
You MUST: Maintain your speed ✓ Switch them off ✓ Switch them off ✓ Switch them off ✓ Switch and rear fog lights MUST be: Switch doff in night-time fog ✓ CARS8.29 VEHCLE ✓ MARK1 ANSWER ✓ Switched off in night-time fog ✓ Connected to an audible warning signal ✓ Switched off if visibility is not seriously reduced MARK1 ANSWER ✓ Switched off in visibility is not seriously reduced MARK1 ANSWER VEHCLE In safe control of your vehicle? ✓ Both hands on the steering wheel and the other simply hanging out of the window to catch the breeze and look cool MARK1 ANSWER VEHCLE HANDLING WHICLE HANDLING WENCLE VEHCLE HANDLING WENCLE VEHCLE HANDLING WENCLE VEHCLE HANDLING VEHCLE HANDLING VEHCLE HANDLING WENCLE VEHCLE <t< td=""><td>4643</td><td>You are driving in thick fog using</td><td></td><td>Increase your speed</td></t<>	4643	You are driving in thick fog using		Increase your speed
VEHICLE MARKI ANDUNG AMARKI ANDUNG Front and rear fog lights MUST be: CARS8.29 VEHICLE MARKI ANSWER Switched off in night-time fog Used outside built up areas only Connected to an audible warning signal Switched off if visibility is not seriously reduced MARKI ANSWER 4645 Which statement represents being in safe control of your vehicle? Both hands on the steering wheel at all times and only when a change of gear or operation of controls is necessary One hand on the steering wheel and the other simply hanging out of the window to catch the breze and look cool One hand on the steering wheel and the other being used to hold a mobile phone. One hand on the steering wheel and the other grasping the	CARS8.28	fog lights. When visibility improves		Keep them on
HANDLING Switch (nem off Switch (nem off 4644 Front and rear fog lights MUST be: Switched off in night-time fog CARS8.29 Used outside built up areas only VEHCLE Connected to an audible warning signal 4645 Which statement represents being in safe control of your vehicle? Both hands on the steering wheel at all times and only when a change of gear or operation of controls is necessary. One hand on the steering wheel and the other simply hanging out of the window to catch the breeze and look cool One hand on the steering wheel and the other being used to hold a mobile phone. One hand on the steering wheel and the other grasping the gear lever for the most part to facilitate instant gear changing An emergency stop A hill start 4647 You must not reverse: For longer than necessary In a built-up area Into a side road For more than a car's length 		you MUST:		Maintain your speed
4644 CARS8.29 Front and rear fog lights MUST be: Switched off in night-time fog VEHICLE HANDLING Used outside built up areas only Connected to an audible warning signal 4645 Switched off if visibility is not seriously reduced 4645 Which statement represents being in safe control of your vehicle? ✓ VEHICLE HANDLING Which statement represents being in safe control of your vehicle? ✓ VEHICLE HANDLING Which statement represents being in safe control of your vehicle? ✓ VEHICLE HANDLING ✓ Both hands on the steering wheel at all times and only when a change of gear or operation of controls is necessary One hand on the steering wheel and the other simply hanging out of the window to catch the breeze and look cool MARK LANSWER ✓ 4646 You may remove your seat belt temporarily when carrying out a manoeuvre that involves: ✓ RULES OF THE ROAD You must not reverse: ✓ 4647 CARS10.38 You must not reverse: ✓ 4647 ROLES OF THE ROAD You must not reverse: ✓ 4647 CARS10.38 You must not reverse: ✓ For longer than necessary In a built-up area Into a side road Into a side road For more			\checkmark	Switch them off
CARS8.29 Used outside built up areas only VEHICLE Connected to an audible warning signal HANDLING ✓ Switched off if visibility is not seriously reduced 4645 Which statement represents being in safe control of your vehicle? ✓ Both hands on the steering wheel at all times and only when a change of gear or operation of controls is necessary VEHICLE MARK LANSWER ✓ Both hands on the steering wheel and the other simply hanging out of the window to catch the breeze and look cool MARK LANSWER ✓ None hand on the steering wheel and the other grasping the gear lever for the most part to facilitate instant gear changing 4646 You may remove your seat belt temporarily when carrying out a manoeuvre that involves: ✓ RULES OF THE ROAD You must not reverse: ✓ 4647 You must not reverse: ✓ CARS10.38 You must not reverse: ✓ RULES OF THE ROAD You must not reverse: ✓ For longer than necessary Into a side road Into a side road For more than a car's length	MARK 1 ANSWER			
CARS8.29 Used outside built up areas only VEHICLE Connected to an audible warning signal HANDLING ✓ Switched off if visibility is not seriously reduced 4645 Which statement represents being in safe control of your vehicle? ✓ Both hands on the steering wheel at all times and only when a change of gear or operation of controls is necessary VEHICLE MARK LANSWER ✓ Both hands on the steering wheel and the other simply hanging out of the window to catch the breeze and look cool MARK LANSWER ✓ Done hand on the steering wheel and the other grasping the gear lever for the most part to facilitate instant gear changing 4646 You may remove your seat belt temporarily when carrying out a manoeuvre that involves: ✓ Reversing 4647 You must not reverse: ✓ For longer than necessary 4647 You must not reverse: ✓ For longer than necessary RULES OF THE ROAD In a built-up area Into a side road RULES OF THE ROAD For more than a car's length For more than a car's length				
VEHICLE HANDLING Connected to an audible warning signal 4645 CARS8.38 Which statement represents being in safe control of your vehicle? ✓ Both hands on the steering wheel at all times and only when a change of gear or operation of controls is necessary One hand on the steering wheel and the other simply hanging out of the window to catch the breeze and look cool One hand on the steering wheel and the other being used to hold a mobile phone. 4646 CARS10.37 RULES OF THE ROAD You may remove your seat belt temporarily when carrying out a manoeuvre that involves: ✓ Reversing Driving slowly An emergency stop A hill start 4647 ROLES OF THE ROAD You must not reverse: ✓ For longer than necessary In a built-up area Into a side road For more than a car's length		Front and rear fog lights MUST be:		Switched off in night-time fog
VEHICLE HANDUNG ✓ Switched off if visibility is not seriously reduced 4645 CARS8.38 VEHICLE HANDUNG MARK LANSWER Which statement represents being in safe control of your vehicle? ✓ Both hands on the steering wheel at all times and only when a change of gear or operation of controls is necessary One hand on the steering wheel and the other simply hanging out of the window to catch the breeze and look cool One hand on the steering wheel and the other being used to hold a mobile phone. 4646 CARS10.37 RULES OF THE ROAD You may remove your seat belt temporarily when carrying out a manoeuvre that involves: ✓ Reversing Driving slowly An emergency stop A hill start 4647 ROLES OF THE ROAD You must not reverse: ✓ For longer than necessary In a built-up area Into a side road For more than a car's length	CARS8.29			
HANDLING Switched off if visibility is not seriously reduced Switched off if visibility is not seriously reduced 4645 Which statement represents being in safe control of your vehicle? Both hands on the steering wheel at all times and only when a change of gear or operation of controls is necessary. One hand on the steering wheel and the other simply hanging out of the window to catch the breeze and look cool One hand on the steering wheel and the other grasping the gear lever for the most part to facilitate instant gear changing Driving slowly An emergency stop A hill start Mark 1 Answer 4647 				
4645 CARS8.38 Which statement represents being in safe control of your vehicle? ✓ Both hands on the steering wheel at all times and only when a change of gear or operation of controls is necessary VEHICLE HANDLING One hand on the steering wheel and the other simply hanging out of the window to catch the breeze and look cool MARK 1 ANSWER One hand on the steering wheel and the other being used to hold a mobile phone. MARK 1 ANSWER You may remove your seat belt temporarily when carrying out a manoeuvre that involves: ✓ 4646 CARS10.37 You may remove your seat belt manoeuvre that involves: ✓ 4647 CARS10.38 You must not reverse: ✓ 4647 RULES OF THE ROAD You must not reverse: ✓ 4647 RULES OF THE ROAD You must not reverse: ✓ For longer than necessary In a built-up area Into a side road RULUS OF THE ROAD For more than a car's length			✓	Switched off if visibility is not seriously reduced
CARS8.38 in safe control of your vehicle? change of gear or operation of controls is necessary One hand on the steering wheel and the other simply hanging out of the window to catch the breeze and look cool One hand on the steering wheel and the other being used to hold a mobile phone. One hand on the steering wheel and the other grasping the gear lever for the most part to facilitate instant gear changing 4646 You may remove your seat belt temporarily when carrying out a manoeuvre that involves: An emergency stop A hill start 4647 You must not reverse: For longer than necessary In a built-up area Into a side road For more than a car's length 	MARK 1 ANSWER			
VEHICLE One hand on the steering wheel and the other simply hanging MARK 1 ANSWER One hand on the steering wheel and the other being used to MARK 1 ANSWER One hand on the steering wheel and the other being used to 4646 You may remove your seat belt One hand on the steering wheel and the other grasping the gear lever for the most part to facilitate instant gear changing 4646 You may remove your seat belt Image: Reversing CARS10.37 Temporarily when carrying out a manoeuvre that involves: Image: Reversing RULES OF THE ROAD You must not reverse: Image: Steer			√	-
HANDLING Out of the wind with the treating wheel and the other being used to hold a mobile phone. MARK 1 ANSWER One hand on the steering wheel and the other grasping the gear lever for the most part to facilitate instant gear changing 4646 You may remove your seat belt temporarily when carrying out a manoeuvre that involves: ✓ Reversing RULES OF THE ROAD You must not reverse: ✓ For longer than necessary 4647 You must not reverse: ✓ For longer than necessary In a built-up area Into a side road RULES OF THE ROAD For more than a car's length	6/1100.00			
MARK 1 ANSWER One hand on the steering wheel and the other being used to hold a mobile phone. 4646 One hand on the steering wheel and the other grasping the gear lever for the most part to facilitate instant gear changing 4646 You may remove your seat belt temporarily when carrying out a manoeuvre that involves: ✓ Reversing RULES OF THE ROAD You must not reverse: ✓ For longer than necessary 4647 You must not reverse: ✓ For longer than necessary In a built-up area Into a side road Into a side road For more than a car's length				out of the window to catch the breeze and look cool
4646 You may remove your seat belt ✓ Reversing CARS10.37 temporarily when carrying out a manoeuvre that involves: ✓ Reversing RULES OF THE ROAD MARK 1 ANSWER ✓ For longer than necessary 4647 You must not reverse: ✓ For longer than necessary RULES OF THE ROAD You must not reverse: ✓ For longer than necessary In a built-up area Into a side road Into a side road For more than a car's length For more than a car's length	HANDLING			One hand on the steering wheel and the other being used to
4646 You may remove your seat belt ✓ Reversing CARS10.37 You may remove your seat belt ✓ Reversing RULES OF THE manoeuvre that involves: ✓ Reversing MARK 1 ANSWER ✓ For longer than necessary 4647 You must not reverse: ✓ For longer than necessary RULES OF THE Into a side road Into a side road RULES OF THE For more than a car's length	MARK 1 ANSWER			
4646 You may remove your seat belt ✓ Reversing CARS10.37 temporarily when carrying out a manoeuvre that involves: ✓ Reversing RULES OF THE ROAD An emergency stop A hill start MARK 1 ANSWER ✓ For longer than necessary 4647 You must not reverse: ✓ For longer than necessary CARS10.38 In a built-up area Into a side road RULES OF THE ROAD For more than a car's length				
CARS10.37 temporarily when carrying out a manoeuvre that involves: Driving slowly RULES OF THE ROAD An emergency stop MARK 1 ANSWER A hill start 4647 You must not reverse: ✓ For longer than necessary CARS10.38 In a built-up area RULES OF THE ROAD Into a side road RULES OF THE ROAD For more than a car's length				gear lever for the most part to facilitate instant gear changing
CARS10.37 temporarily when carrying out a manoeuvre that involves: Driving slowly RULES OF THE ROAD An emergency stop MARK 1 ANSWER A hill start 4647 You must not reverse: ✓ For longer than necessary CARS10.38 In a built-up area RULES OF THE ROAD Into a side road For more than a car's length				
manoeuvre that involves: An emergency stop RULES OF THE ROAD A hill start MARK 1 ANSWER A hill start 4647 You must not reverse: ✓ For longer than necessary CARS10.38 In a built-up area RULES OF THE ROAD Into a side road RULES OF THE ROAD For more than a car's length	4646	You may remove your seat belt	_√	Reversing
RULES OF THE ROAD A hill start MARK 1 ANSWER ✓ For longer than necessary 4647 You must not reverse: CARS10.38 ✓ For longer than necessary RULES OF THE ROAD In a built-up area RULES OF THE ROAD For more than a car's length	CARS10.37			Driving slowly
ROAD A min start MARK 1 ANSWER 4647 You must not reverse: ✓ For longer than necessary CARS10.38 In a built-up area RULES OF THE ROAD Into a side road RULES OF THE ROAD For more than a car's length		manoeuvre that involves:		
4647 You must not reverse: ✓ For longer than necessary CARS10.38 In a built-up area RULES OF THE ROAD Into a side road For more than a car's length				A hill start
CARS10.38In a built-up areaRULES OF THE ROADInto a side roadFor more than a car's length	MARK 1 ANSWER			
CARS10.38In a built-up areaRULES OF THE ROADInto a side roadFor more than a car's length	AC 47			
RULES OF THE Into a side road For more than a car's length		You must not reverse:	~	
RULES OF THEFor more than a car's lengthROAD	CARS10.38		. <u> </u>	•
ROAD For more than a car's length	RULES OF THE			
MARK 1 ANSWER			·	FOI THORE CHAILA CAL STERBER
	MARK 1 ANSWER			

4648	When you are NOT sure that it is		Use your horn
CARS10.40	safe to reverse your vehicle you		Reverse slowly
	should:	\checkmark	Get out and check
RULES OF THE ROAD			Rev your engine
MARK 1 ANSWER			
4640	You are reversing your vehicle into		After you've entered the ride read
4649 CARS10.41	You are reversing your vehicle into a side road. When would the		After you've entered the side road Just before you actually begin to manoeuvre
CAN510.41	greatest hazard to passing traffic		After you've completed the manoeuvre
RULES OF THE	occur?	<u> </u>	When the front of your vehicle swings out
ROAD		-	when the nont of your venicle swings out
MARK 1 ANSWER			
4650	Vous on hos third sand the	/	
4650 CARS12 F	Your car has third party insurance. What does this cover?	v	Damage to other vehicles
CARS12.5	what does this cover?	•	Damage to someone's property
DOCUMENTS			Injury to yourself
		•	Injury to another person
MARK 3 ANSWERS			Damage to your car by fire
			Damage to your own car
4651	A VRT certificate is normally valid		30,000 miles
CARS12.6	for:		One year after the date it was issued
DOCUMENTS			10,000 miles
		✓	Two years after the date it was issued
MARK 1 ANSWER			
4652	Which of the following should you		Ask drivers to switch off their engines
CARS13.10	NOT do at the scene of an	\checkmark	Give them an alcoholic drink
	accident?	\checkmark	Offer someone a cigarette to calm them down
ACCIDENTS			Call the emergency services immediately
MARK 2 ANSWERS			Warn other traffic by switching on your hazard warning lights
4653	For which TWO should you use	✓	When you have broken down
CARS13.22	hazard-warning lights?	\checkmark	When you slow down quickly because of a hazard ahead
			When you need to park on the pavement
ACCIDENTS			When you wish to stop on double yellow lines
MARK 2 ANSWERS		_	
4654 CADS12 24	When should you switch on your	✓	When you cannot avoid causing an obstruction
CARS13.24	hazard warning lights?		When you are parked on double yellow lines
ACCIDENTS			When you are towing a broken down vehicle
			When you are driving slowly due to bad weather
MARK 1 ANSWER			

4655 CARS13.26 ACCIDENTS MARK 2 ANSWERS	Your tyre bursts while you are driving. Which TWO things should you do?	✓ ✓ 	Continue on at a normal speed Hold the steering wheel firmly to keep control Pull up slowly at the side of the road Brake as quickly as possible Pull on the handbrake
4656 CARS13.27 ACCIDENTS MARK 2 ANSWERS	Which TWO things should you do when a front tyre bursts?	✓ ✓	Let the vehicle roll to a stop Grip the steering wheel firmly Hold the steering wheel lightly Stop gradually at the side of the road Apply the handbrake to stop the vehicle
4657 CARS14.3 VEHICLE LOADING MARK 1 ANSWER	Any load that is carried on a roof rack MUST be:	✓ 	Securely fastened when driving Covered with plastic sheeting As light as possible Carried only when strictly necessary
4658 CARS14.4 VEHICLE LOADING MARK 1 ANSWER	A heavy load on your roof rack will MAINLY:	✓	Make the steering lighter Reduce the stopping distance Improve the road holding Reduce stability
4659 CARS14.5 VEHICLE LOADING MARK 1 ANSWER	What do child locks in a vehicle do?	✓ 	Stop the rear seats from tipping forward Stop children from opening rear doors from the inside Lock the rear windows in the up position Lock the seat belt buckles in place